



SURAT MUNICIPAL CORPORATION

WELCOMES MEMBERS OF CSMC





JnNURM-BSUP

PROJECT REVIEW



CITY PROFILE



Area of City:

326.51 Sq. Km.

Total Population:

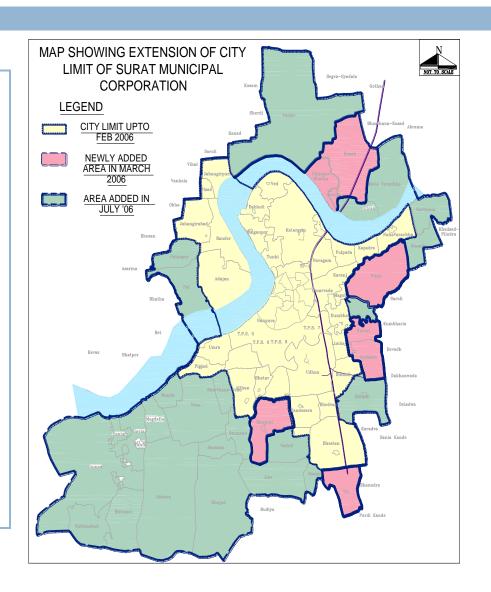
44.61 Lacs (2011)

Total Zone: 7 Nos.

8 Municipality &

27 Village Panchayats

mearged in 2006.



- Unprecedented growth in last four decades.
- 10-fold population rise in five decades
- 9th largest city in the country.
- Jurisdictional limits
 extended to 3 fold.





Claim For 3rd And Final Installment For Construction Of 740 Houses For Urban Poor Under JnNURM-BSUP Redevelopment Scheme(Kamarunagar Vasahat) **DPR IX Surat**



Construction Of 740 Houses For Urban Poor under Redevelopment Scheme(Kamarunagar Vasahat)DPR IX Surat

- 1st UC Submitted on Date:29.01.14 vide letter SUC/OUT No./2150
- 2nd UC Submitted on Date:23.04.14 vide letter SUC/OUT No./262
- TPIMA report has been submitted on Date: 28.04.2014
- Data of 3 pro-poor reforms and under taking also submitted along with 2nd UC
- Physical and Financial Progress reports are shown as under :--



Construction Of 740 Houses For Urban Poor under Redevelopment Scheme(Kamarunagar Vasahat) DPR IX Surat





PROJECT DETAILS

- •Sanctioned Project Cost 2375.70 Lacs
- •Total Expenditure 1788.18 Lacs
- •Total No Of DUs Sanctioned 740
- •Total No Of DUs Completed -- 384
- •Total No Of DUs Under Progress 356
- •Proposed Completion Month September-2014







FINANCIAL PROGRESS OF DPR IX



Sr. No		No Of Units	Tender Release Date	Tender Award Date	Estimated Cost (In Rs. Lacs)	Awarded Cost (In Rs. Lacs)	Total Payments For The Package To Date (Rs. In Lacs)	Scheduled Completio n Date		Physical Progress
1	T.P.39(Udhana-Limbayat), F.P41+R/21(356 DUs with compound wall)	356	22-Dec-12	29-Apr-13	901.72	1402.38	793.17	14-June-14	88 %	90 %
2	T.P.39(Udhana-Limbayat), F.P41+R/21(384 Dus)	384	22-Dec-12	29-Apr-13	956.99	1504.99	970.00	14-June-14	101 %	100 %
3	Anganwadi, UCD Centre	-	28-Oct-13	21-Dec-13	26.67	35.99	17.88	01-June-14	67 %	85 %
4	Basic Amenities(Water Supply,Drainage,Road etc)				104.03	16.82	7.83	30-Sep-14	8 %	25%
5	Others				386.29					
	Total	740			2375.70	2960.18	1788.88			



FUND UTILIZATION OF DPR IX




Source Of Releases	Date Of Release	Amount Released Rs. In Lacs	Amount Utilized Rs. In Lacs	Percentage Of Funds Utilized	
GOI	16.03.2009 28.03.2014	254.62 560.15	814.77	100.00	
State	27.03.2009 31.03.2014	101.85 224.06	325.91	100.00	
ULB		648.20	648.20	100.00	
To	otal	1788.88	1788.88	100.00	




Photos













Photos













STATUS OF 3 PRO-POOR REFORMS UNDER BSUP



A section	in alterduse		DOOI					5	
S.N	Pro-poor reforms	Target Year of Completion (as per MoA)							
	(a) Internal Earmarking of Funds for Urban Poor	2014-15	Financial Year	Total ULB Budget (Rs.	Amount Earmarked (Rs. Lacs)	% earmarked	Amount Utilized	. % utilized	
				Lacs)			(Rs. Lacs)		
			2005-06	65043.33	7037.83	10.82	6724.27	95.54	
			2006-07	74093.03	9353.38	12.62	9871.37	105.54	
			2007-08	87619.25	8679.38	9.91	18002.85	207.42	
1			2008-09	97997.51	10060.73	10.27	26852.41	266.90	
			2009-10	104202.07	26135.22	25.08	25196.37	96.41	
			2010-11	115294.54	23704.93	20.56	22337.71	94.23	
			2011-12	123988.11	21389.67	17.25	19588.65	91.58	
			2012-13	142005.01	30116.95	21.21	31086.61	103.22	
			2013-14 (Revised)	212570.86	37545.80	17.66	26696.39	71.10	
			2014-15 (Budgeted)	319552.34	39177.26	12.26	0.00	0.00	
	(b) Constitution of Basic Services to Urban Poor Fund								
	Basic Services to Urban Poor		Milestones/Benchmark to be Status achieved by March 2010 Achivemen					Gap	
		Name of the Service			(in percentage) As per MoA		(in percentage)	(in percentage)	
		2014-15	Housing		61.36%		42.85%	18.51%	
2			Water Supply		66.64%		97.00%	0.00%	
			Sanitation		100.00%		97.00%	3.00%	
			Solid Waste Management		80.00%		97.00%	0.00%	
			Primary Education		80.00%		100.00%	0.00%	
			Health Care		100.00%		100.00%	0.00%	
			Social Security (Insurance)		70.00%		100.00%	0.00%	
3	Earmarking of at least 20-25% of	2013-14	COMPLETED						

COMPLETED

2013-14

developed land in housing projects

THANK YOU