# Presentation to CSMC



Secretary (Housing)
Urban Development & Urban Housing Department
Govt. of Gujarat

#### **CONTENTS**

- 1. Project Proposals: 32, (ISSR-13, AHP-7 & BLC-12)
- 2. Mandatory Conditions
- 3. Demand Survey & HFAPoA
- 4. Progress of PMAY-HFA
- 5. Progress of JnNURM & RAY
- 6. UCs to be submitted
- 7. Formation of SLTC & CLTC

# ABSTRACT OF THE PROJECTS PROPOSED

(Rs. in Cr.)

Component	No of Projects	Project Cost	No of DUs	GoI Share	GoI 1st Installment @ 40%
ISSR	13	439.50	7,325	73.25	29.30
АНР	7	509.47	7,746	116.19	46.47
BLC (New Construction)	12	148.44	3,177	47.65	19.06
Total	32	1097.42	18,248	237.10	94.84

#### **FUNDING PATTERN**

Component	GoI Share	GoG Share	ULB Share	Beneficiary Share
In-situ Slum Rehabilitation (ISSR)	1.0 Lakh per DU	1.0 Lakh per DU	-	Free of Cost
Affordable Housing in	1.5 Lakh	1.5 Lakh	Physical & Social Infra.	EWS-I 3.0 Lakh per DU
Partnership (AHP)- Greenfield	per DU	per DU	+ Land	EWS-II 5.5 Lakh per DU
Affordable Housing in Partnership (AHP)- Untenable	1.5 Lakh per DU	4.0 Lakh per DU	Physical & Social Infra. + Land	0.50 lakh per DU
Beneficiary led- construction (BLC) (New Construction)	1.5 Lakh per DU	2.0 Lakh per DU	-	0.75 lakh to 1.25 lakh per DU

# In-situ Slum Rehabilitation Projects (ISSR)

## In-situ Slum Rehabilitation Project (ISSR)

(Rs. in Cr.)

Sr. No.	City	Project Cost	No. of DUs	GoI Share	GoG Share	GoI 1st installment @40%
1		89.82	1,497	14.97	14.97	5.99
2		7.20	120	1.20	1.20	0.48
3		18.12	302	3.02	3.02	1.21
4	Ahmedabad	6.66	111	1.11	1.11	0.44
5		57.00	950	9.50	9.50	3.80
6		35.82	597	5.97	5.97	2.39
7		14.52	242	2.42	2.42	0.97

## In-situ Slum Rehabilitation Project (ISSR)

(Rs. in Cr.)

Sr. No.	City	Project Cost (Rs. in Lacs)	No. of DUs	GoI Share	GoG Share	GoI 1st installme nt @40%
8		94.44	1,574	15.74	15.74	6.30
9		15.96	266	2.66	2.66	1.06
10		30.84	514	5.14	5.14	2.06
11	Ahmedabad	14.40	240	2.40	2.40	0.96
12		33.12	552	5.52	5.52	2.21
13		21.60	360	3.60	3.60	1.44
Total		439.50	7,325	73.25	73.25	29.30

#### Ahmedabad - Projects selected for "In-situ" Slum Redevelopment Projects under PMAY

Sr. No.	Ward	Slum Name	TP Scheme	FP Number	No of Huts
1	Ranip	Bakaramandi	3	11,12,14,16,19,2 0,21,23,24,25,27	1,497
2	Paldi	Shardanagar	6	403	120
3	Vadaj	Khushalnagar	15	119	302
4	Vadaj	Halarnagar	15	218	111
5	Vadaj	Mahenatpura	21	459 to 461, 463 to 465, 467, 490/A	950
6	Ambavadi	Bhudarpura	21	482+483 Palki	597
7	Ambavadi	Ganeshnagar	21	489	242

#### Ahmedabad - Projects selected for "In-situ" Slum Redevelopment Projects under PMAY

Sr. No.	Ward	Slum Name	TP Scheme	FP Number	No of Huts
8	Ambavadi	Sanjaynagar	29	352	1,574
9	Danilimda	Aektanagar	37/4	76,77,78	266
10	Narol- Shahvadi	Sarnyavas	56	92,93	514
11	Bapunagar	Dindayal Upadhyaynagar	11	174	240
12	Asarwa	Radharaman ni chali	12	158	552
13	Asarwa- North	Chhanaji na chhpra & Khodiyarnagar	30	125	360
		Total			7,325

#### Ahmedabad - Projects selected for "In-situ" Slum Redevelopment Projects under PMAY

#### Google Images of some locations





# Affordable Housing in Partnership Projects (AHP)

#### Affordable Housing in Partnership Projects (AHP)

(Rs. in Cr.)

Sr. No.	City	Project Cost (Rs. in Lacs)	No. of DUs	GoI Share	GoG Share	GoI 1st installment @40%
1	Ahmedabad- Vinzol	16.25	188	2.82	2.82	1.13
2	Ahmedabad- Kathwada	12.83	130	1.95	1.95	0.78
3	Ahmedabad- Hathijan	8.48	140	2.10	2.10	0.84
4	Ahmedabad (AMC)	311.57	5,000	75.00	75.00	30.00
5	Jamnagar (JMC)	23.39	352	5.28	5.28	2.11
	(5 /	28.53	352	5.28	5.28	2.11
7	Rajkot (RMC)	108.42	1,584	23.76	23.76	9.50
	Total	509.47	7,746	116.19	155.79	46.48

# Ahmedabad (Hathijan) Project details

• Locations : Survey No.-345

• Project Cost : 847.97 Lakh

• No of DUs : 140

• Carpet Area : 28.50 Sq.mt

• Structure Type : P+7

• Cost per DU : 5.22 Lakh

• Total plot Area : 3732.30 Sq.mt

• Trunk infrastructure : Available near vicinity

Land ownership : Slum Clearance Cell,

Gujarat Housing Board

# Ahmedabad - Project cost breakup

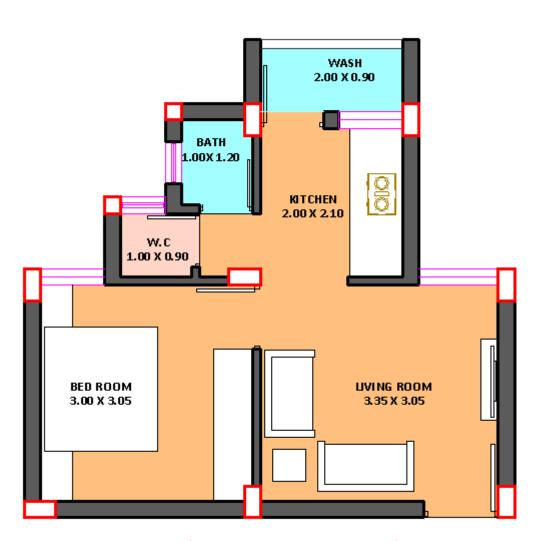
(Rs. in Cr.)

<b>Housing Cost</b>	Infrastructure cost	Other Cost	Total
7.31	0.76	0.41	8.48

#### **Cost Mechanism**

Component	Amount (Rs. in Cr.)
Project Cost	8.48
Central Share	2.10
(RS.150000 per Dwelling Unit)	2.10
State Share	
(RS.150000 per Dwelling Unit)	2.10
ULB Share	0.79
Beneficiary Share	4.20
(RS.300000 per Dwelling Unit)	4.20

# **Ahmedabad - Layout**



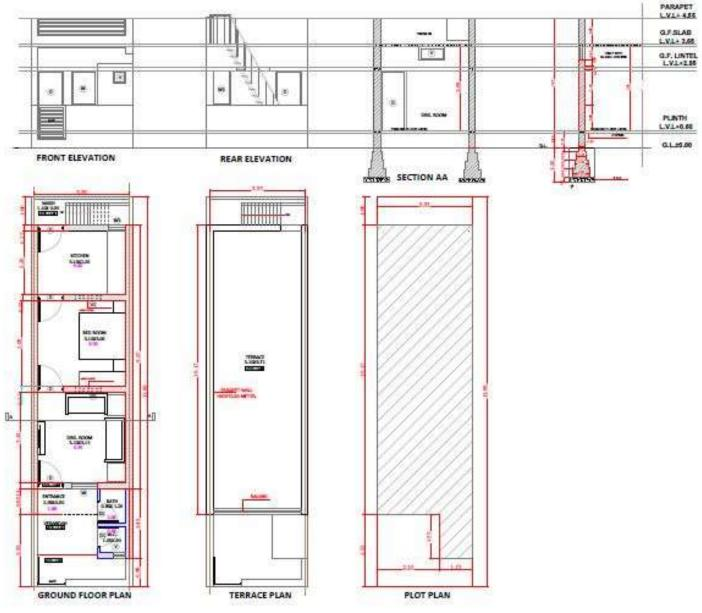
Sr. No.	Area	Size in Mts
1	Hall	3.35 X 3.05
2	Room	3.00 X 3.05
3	Kitchen	2.00 X 2.10
4	Bath	1.2 X 1.00
5	W.C	1.00 X 0.90
	Carpet Area	28.50 Sq. Mt

E.W.S-I UNIT PLAN (carpet area-28.50 sq.mt.)

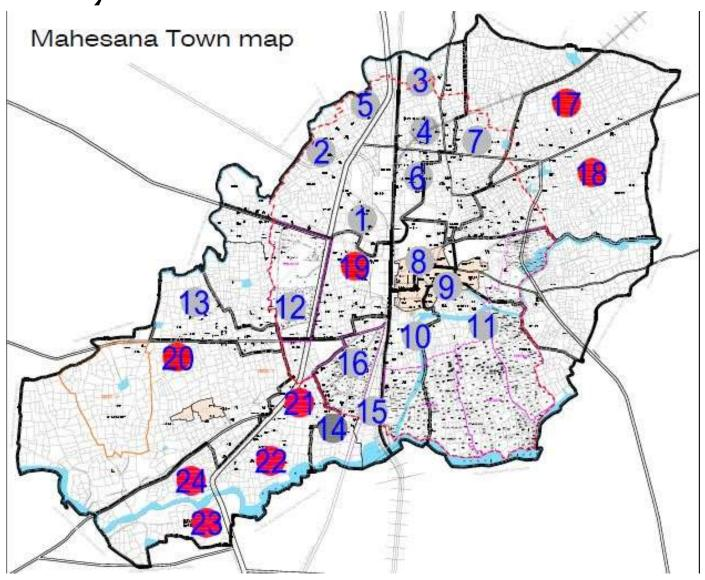
#### Selection Procedure of Beneficiaries

- A person having his/her own land, Aadhar card & a bank account can avail the benefits of this scheme.
- A person having his/her own land and stays in a Kutcha house can have new construction of 21 - 30 Sq.mt. carpet area.
- A person having his/her own land and stays in a Semi-Pucca house with deteriorated/dilapidated condition can also have New construction of 21 - 30 Sq.mt. carpet area.
- A person fulfilling above criteria should also be willing to bear the cost of construction over and above the Central and State share.

#### Unit Layout



## Unit Layout



#### Photos





#### Photos









(Rs. in Cr.)

Sr. No.	City	Project Cost (Rs. in Lacs)	No. of DUs	GoI Share	GoG Share	Benefici ary Share	GoI 1st installmen t @40%
1	Mehsana	36.03	846	12.69	16.92	6.42	5.08
2	Kadi	6.07	131	1.97	2.62	1.49	0.79
3	Surendranagar	14.18	229	3.44	4.58	6.16	1.37
4	Surendranagar	20.57	335	5.03	6.70	8.84	2.01
5	Wadhvan	6.19	100	1.50	2.00	2.69	0.60
6	Visnagar	11.08	265	3.98	5.30	1.81	1.59
7	Kapadvanj	7.32	175	2.63	3.50	1.20	1.05

(Rs. in Cr.)

Sr. No.	City	Project Cost (Rs. in Lacs)	No. of DUs	GoI Share	GoG Share	Benefici ary Share	GoI 1st installmen t @40%
8	Patan	22.36	525	7.88	10.50	3.99	3.15
9	Vijapur	7.75	182	2.73	3.64	1.38	1.09
10	Mangrol	3.19	59	0.89	1.18	1.13	0.35
11	Dahegam	6.64	160	2.40	3.20	1.04	0.96
12	Mansa	7.06	170	2.55	3.40	1.11	1.02
	Total	148.44	3,177	47.65	63.54	37.25	19.06

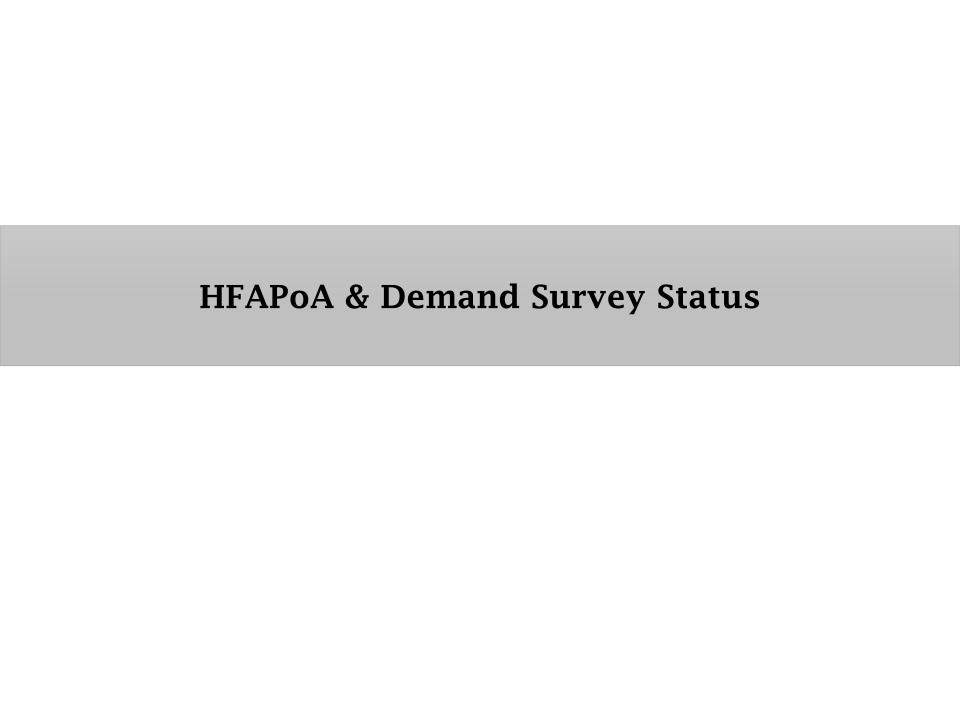
# Mandatory Conditions-Reforms

# **Mandatory Conditions- Reforms**

Sr. No.	Mandatory Conditions/Reforms (Either through Executive Order/Notification/Legislation)	Specify the timeline (YY - YY)*
1.	State/UTs shall remove the requirement of separate Non Agricultural (NA) Permission in case land falls in the residential zone earmarked in the Master Plan of city/town.	This involves Revenue Department and requires to be passed from Vidhan Sabha which includes a lengthy process. Likely to be achieved by March 2017.
2.	States/UTs shall prepare/amend the Master Plans earmarking land for Affordable Housing.	Achieved.
3.	State/UTs shall put in place a single-window-time bound clearance system for layout approvals and building permissions.	Achieved.

# **Mandatory Conditions- Reforms**

Sr. No.	Mandatory Conditions/Reforms (Either through Executive Order/Notification/Legislation)	Specify the timeline (YY - YY)*
4.	States/UTs shall adopt pre-approved building permission and layout approval system for EWS/LIG housing or exempt approval below certain built up area /plot area.	Achieved.
5.	States/UTs shall legislate or amend existing rent laws on the lines of the Model Tenancy Act circulated by the First Party.	It is difficult to impose this on old cases considering old scenario but in present scenario we will be considering the Act. Likely to be achieved by March 2017.
6.	States/UTs shall provide additional Floor Area Ratio (FAR)/Floor Space Index (FSI)/ Transferable Development Rights (TDR) and relax density norms, for slum redevelopment and low cost housing.	Achieved.



# **HFAPoA & Demand Survey Status**

Status of <b>Housing for All Plan of Action</b>	(HFAPoA) &
Annual Implementation Plan (AIP)	Report

Annual Implementation Plan (AIP) Report					
Total Cities Selected under PMAY - HFA	171				
Phase 1	<b>56</b> (8 M.C and 48 N.P)				
Phase 2	<b>115</b> (115 N.P)				
Major Activities under HFAPoA	<ol> <li>Inception Report</li> <li>Demand Survey</li> <li>HFAPoA Report</li> <li>Annual Implementation Plan (AIP)</li> </ol>				

# **Demand Survey Status**

Status of Demand	Total	(2			e in PMAY Web Portal .11.16)		
Survey Work	Received	Total Entries	CLSS	АНР	BLC		
Municipal Corporations	5,64,350	5,05,154	2,50,424	2,26,104	28,626		
A Class Cities	81,425	79,853	23,964	37,239	18,650		
B Class Cities	84,862	85,792	27,666	36,675	21,451		
C Class Cities	67,174	63,364	14,834	25,718	22,812		
D Class Cities	44,595	32,960	4,597	12,167	16,196		
Total - NP	2,78,056	2,61,969	71,061	1,11,799	79,109		
Total	8,48,875	7,67,123	3,21,485	3,37,903	1,07,735		

# **HFAPoA & Demand Survey Status**

Status of Major Activities under HFAPoA		171 Cities { Phase 1 (56 Cities) + Phase 2 (115 Cities) }	Expected Submission Date of Remaining Cities in November & December
1. Inception Report	Completed	171	-
2 Clum Cumion	Completed	169	-
2. Slum Survey	Ongoing	2	2 cities: 4th Week of Nov
3. Demand Survey	Completed	171	-
	Completed	90	-
4. Draft Reports	Ongoing	81	<ul> <li>20 cities: 4th Week of Nov</li> <li>25 cities: 5th Week of Nov</li> <li>20 cities: 1st Week of Dec</li> <li>16 cities: 2nd Week of Dec</li> </ul>
	Completed	27	-
5. Final Reports	Ongoing	29	<ul> <li>10 cities: 4th Week of Nov</li> <li>13 cities: 5th Week of Nov</li> <li>6 cities: 1st Week of Dec</li> </ul>

# **HFAPoA & Demand Survey Status**

Status of Major Activities under AIP Report		171 Cities { Phase 1 (56 Cities) + Phase 2 (115 Cities) }	Expected Submission Date of Remaining Cities in November & December	
	Completed	90	-	
1. Draft/ Revised AIP Report	Ongoing	81	<ul> <li>20 cities: 3rd Week of Nov</li> <li>25 cities: 4th Week of Nov</li> <li>3 cities: 4th Week of Nov</li> <li>26 cities: 2nd Week of Dec</li> </ul>	
	Completed	27	-	
2. Final AIP Report	Ongoing	29	<ul> <li>10 cities: 4th Week of Nov</li> <li>13 cities: 5th Week of Nov</li> <li>6 cities: 1st Week of Dec</li> </ul>	

# Progress of Pradhan Mantri Awas Yojana Housing For All

# **Progress of PMAY-HFA**

CSMC No & Date	Scheme	No of Projects	Central Assistance Released (Cr.)	Houses involved	Houses Grounded for Constructio n	Houses at plinth & roof level	Houses Complete d
<b>3rd</b> (18-11-2015)	АНР	8	30.75	5,125	1822	1822	3303
4th	AHP	6	57.64	9,606	9606	6650	-
(21-12-2015)	ISSR	30	70.32	17,580	7380	2892	-
7th	AHP	18	132.16	22,026	9,528	1772	-
(17-03-2016)	ISSR	15	50.58	12,646	8070	-	-
<b>10th</b> (22-07-2016)	АНР	29	96.16	17,622	812	-	-
Sub-total for AHP		61	316.70	54,379	21768	10244	3303
Sub-total for ISSR		45	120.90	30,226	15450	2892	-
Tota	ıl	106	437.60	84,605	37,218	13136	3,303

#### **PMAY- Photos**









# Progress of JnNURM & RAY

#### **Progress of JnNURM**

Scheme	Sanctioned	Completed	Occupied	Under Progress	Unoccupie d	Non Starter
BSUP	1,11,264	*1,07,636	93,767	3,340	7,925	0
IHSDP	17,539	**13,851	7,839	3,688	1,382	0
Total	1,28,803	1,21,487	1,01,606	7,028	9,307	0

BSUP: \* 5944 DUs are completed without infra. Which is in progress.

IHSDP: \*\* 5630 DUs are completed without infra. Which is in

progress.

#### **Timeline for Completion & Occupied:**

Movetle	No. of DUs to be occupied				
Month	IHSDP	BSUP			
Dec-16	6004	12184			
Jan-17	2060	-			
Feb-17	1124	3080			
March-17	512	-			
Total	9700	17544			

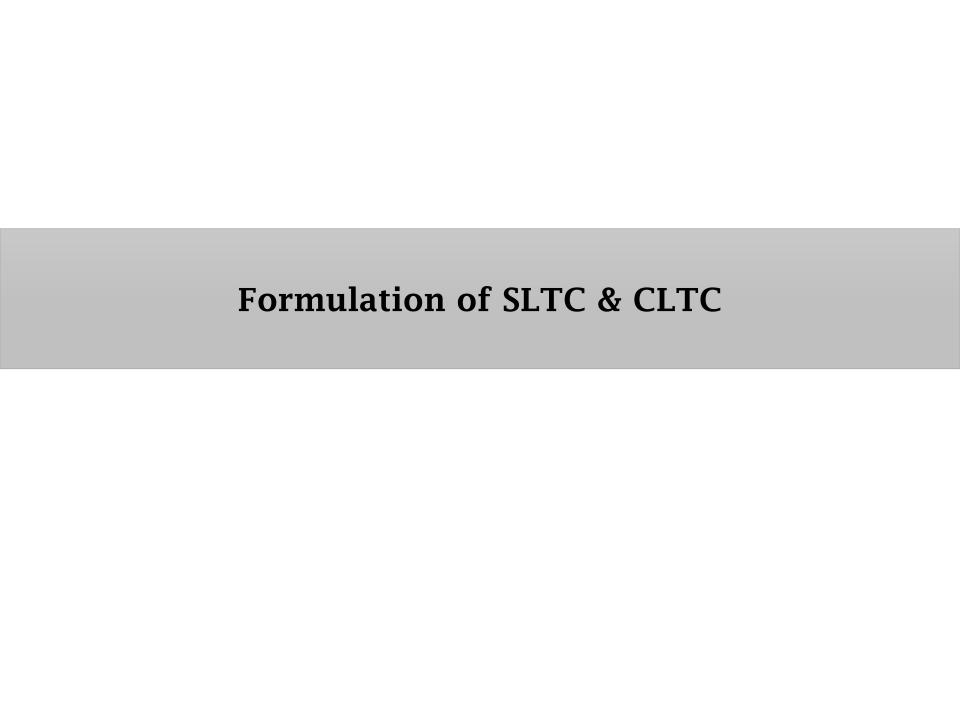
# **Progress of RAY**

RAY	RAY						
Scheme	Sanctioned	Completed	Occupied	Under Progress	Unoccupied	Non Starter	
SLUM	13,121	676	587	8,772	89	2,410	
АНР	17,373	8,923	8,079	7,407	844	0	
Total	30,494	9,599	8,666	16,179	933	2,410	

#### UCs to be submitted

(Rs. in Cr.)

Sr. No.	Name of Scheme	No. of installment	UC Amount	Time line for UC submission
1	IHSDP	Final	27.82	Ian 17
2	BSUP	Final	2.59	Jan-17
3	RAY	2 <sup>nd</sup>	33.56	
4	RAY-AHP	2 <sup>nd</sup>	5.88	1 <sup>st</sup> week of Dec-16
5	PMAY-AHP	2 <sup>nd</sup>	64.26	Dec 10



#### Formulation of SLTC & CLTC

Sr. No.	Particulars	No of Positions approved	No. of Positions filled up	No of Positions Vacant	Remarks
1	State Level Technical Cell	10	06	04	Advertisement for the remaining is already published in the Newspapers.
2	City Level Technical Cell	296	78	218	Remaining positions will be filled up soon.
Total		306	84	222	-

Thank you...