



# GOVERNMENT OF TAMILNADU TAMIL NADU SLUM CLEARANCE BOARD WELCOMES SECRETARY to GoI, HUPA

& ALL MEMBERS

for 15<sup>th</sup> CSMC Meeting on 22.11.2016

#### INDEX

- 1. Status of Demand survey and HFAPoA.
- 2. Progress of projects approved so far.
- 3. Status of MIS, Geo tagging, PFMS
- 4. Mandatory conditions.
- 5. DPRs proposed for approval.
- 6. Progress of RAY projects.

#### 1. Status of Demand Survey & Preparation of HFAPoA

• The Demand Survey covering all the 664 statutory towns were completed. The total housing requirement is 7,88,982 in all four verticals.

Civic status	No.of Cities/	No. of	Housi	Housing requirement under various verticals						
Olvio Status	Towns	wards	Ξ	11	III	IV	requirement			
Municipalities	124	3325	9533	71420	72555	104914	258422			
Corporations	11	724	10451	21951	25299	61675	119376			
Town panchayat	528	8282	0	20557	0	193429	213986			
Corporation (Chennai)	1	200	7750	26819	100424	62205	197198			
Total	664	12531	27,734	1,40,747	1,98,278	4,22,223	7,88,982			

Preparation of HFAPoA is in progress and will be completed by 15.01.2017.
 They will be submitted after getting approval of SLSMC.

### 1a. Details of housing requirements in Corporations

SI.		No of	Hou	using requirem	ent under Vertic	cals	
No	Corporation	Ward	Vertical - I	Vertical - II	Vertical - III	Vertical - IV	Total
1	Chennai	200	7750	26819	100424	62205	197198
2	Vellore	60	25	60	807	1337	2229
3	Erode	60	276	2266	112	3000	5654
4	Tiruppur	60	128	1491	349	2730	4698
5	Coimbatore	106	2002	340	2652	4124	9118
6	Madurai	100	3405	3679	1506	19711	28301
7	Trichy	64	1531	3062	502	3257	8352
8	Tanjore	51	0	1995	53	7600	9648
9	Thoothukudi	60	2369	1131	11323	3032	17855
10	Tirunel veli	55	715	1702	1620	6970	11007
11	Dindigul	48	0	2104	5630	3729	11463
12	Salem	60	0	4121	745	6185	11051
	Total 12 corpn.	924	18,201	48,770	1,25,723	1,23,880	3,16,574

## 1b. Details of Housing Requirement in Municipalities

SI. No	CMA Region	No of Municipalities	Vertical - I	Vertical - II	Vertical - III	Vertical - IV	Total
1	Chengalpattu	19	104	8742	1865	14157	24868
2	Vellore	18	0	13028	12093	30354	55475
3	Salem	14	1669	4627	14096	13172	33564
4	Thanjavur	18	7065	10780	12039	15229	45113
5	Madurai	19	0	20633	5149	16273	42055
6	Tiruppur	16	695	7952	7124	7163	22934
7	Tirunelveli	20	0	5658	3489	8566	17713
	Sub Total municipalities	124	9533	71,420	55,855	1,04,914	2,41,722

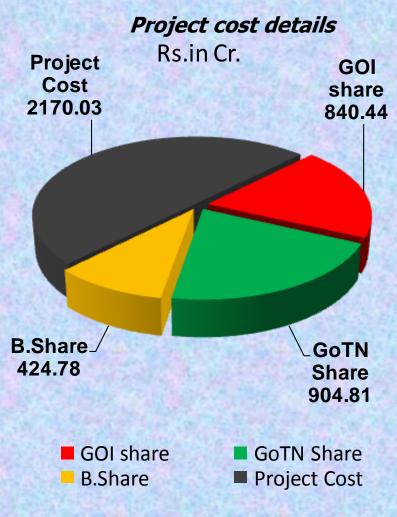
#### 1c. Details of Housing Requirement in Town Panchayats

District	Town	No of	Housi	ng requirem	ent un	der vertical	Total
	Panchayats	households	i	0	Ш	IV	requirement
Kancheepuram	17	131463	0	682	0	11572	12254
Tiruvallur	10	56310	0	301	0	4222	4523
Vellaore	16	55510	0	427	0	6047	6474
Tiruvannamalai	10	37254	0	263	0	2967	3230
Dharmapuri	10	38329	0	509	0	1915	2424
Krishnagiri	6	25835	0	871	0	1421	2292
Salem	33	147800	0	469	0	13940	14409
Namakkal	19	84327	0	210	0	7813	8023
Erode	42	145666	0	1317	0	13696	15013
Tiruppur	16	68724	0	210	0	4996	5206
Coimbatore	37	214906	0	1480	0	12767	14247
Niligiris	11	51081	0	269	0	2607	2876
Cuddalore	16	64027	0	981	0	15830	16811
Villupuram	15	70956	0	3183	0	11420	14603
Thanjavur	22	86100	0	317	0	13260	13577

District	Town	No of	Housin	ng requiren	der vertical	Total	
District	Panchayats	households		II .	III	IV	requirement
Nagapattinam	8	25961	0	109	0	8913	9022
Thiruvarur	7	23491	0	106	0	5684	5790
Trichy	16	64715	0	274	0	7847	8121
Perambalur	4	12391	0	56	0	2544	2600
Ariyalur	2	5486	0	34	0	1185	1219
Pudukottai	8	28832	0	138	0	4614	4752
Dindigul	23	107754	0	365	0	9502	9867
Karur	11	43929	0	70	0	3213	3283
Madurai	9	46521	0	141	0	3444	3585
Virudhunagar	9	48716	0	130	0	3310	3440
Theni	22	86349	0	1642	0	4122	5764
Sivagangai	12	60731	0	310	0	1836	2146
Ramanathapuram	7	35754	0	246	0	2917	3163
Tirunelveli	36	205459	0	1432	0	7194	8626
Thoothukudi	19	85092	0	810	0	3568	4378
Nagercoil	55	268846	0	3205	0	19063	22268
Total	528	2428315	0	20557	0	213429	233986
* Projects already s	* Projects already sanctioned under BLC					20000	20000
	Total Demand				0	193429	<b>213986</b> 7

#### 2. Status of approved projects

SI. No.	DESCRIPTION	АНР	BLC	Total
1.	No. of Projects	22	223	245
2.	No. of Dwelling Units (DUs)	11844	44185	56029
3.	Project cost (Rs.in Cr.)	953.90	1216.13	2170.03
4.	Central Share (Rs.in Cr.)	177.66	662.78	840.44
5.	State share (Rs.in Cr.)	639.70	265.11	904.81
6.	Beneficiaries share (Rs.in Cr.)	136.54	288.25	424.78



#### 2a. Progress of BLC projects

No. of approved Projects : 223

No. of beneficiaries : 44185

Project Cost : Rs.1216.13 Cr

Progress of approved units (32943) upto 10th CSMC

Completed units : 980

Units in progress : 26206


Total : 27,186

Units approved (11242) in 13th CSMC – to be commenced

**Expenditure incurred : Rs.131.00 Cr** 

# PROGRESS PHOTOS BLC

# BLC House - Salem



# BLC House - Salem



# BLC House - Salem



#### PMAY - Collector Nagar & Eight Slums

TNSCB/DN-IV/Chennai



R.ASSAI THAMBI s/o RADHAKIRUSHNAN NO:32, BAJANAI KOIL STREET, MADHANA KUPPAM, CHENNAI-600 099.

#### PMAY - Collector Nagar & Eight Slums

TNSCB/DN-IV/Chennai



K.LAKHSMI w/o KUPPUSAMY
OLD NO:49/8, NEW NO:11, ANDAL KOIL STREET, MADHANA KUPPAM,
CHENNAI-600 099.

#### PMAY - Collector Nagar & Eight Slums

TNSCB/DN-IV/Chennai



V.DHANDAPANI s/o VASUDEVAN NO:14, COLLECTOR NAGAR, 2<sup>nd</sup> STREET, MADHANA KUPPAM, CHENNAI-600 099

#### PMAY - Collector Nagar & Eight Slums

TNSCB/DN-IV/Chennai



E.NEDUMARAN s/o EULUMALAI NO:32, ANDAL KOIL STREET, MADHANA KUPPAM, CHENNAI-600 099.

### **JAKKIRAMMA PALAYAM - SALEM**







### **KUMARAGIRIPETTAI**







## **KAMARAJ NAGAR - ERODE**










### **CHENGALANAI ROAD - SALEM**









#### 2b. Progress of AHP projects

### **Physical**

SI. No	Status of work	No. of schemes	No. of units
1	Work in progress	17	7808
2	Tender stage	4	3748
3.	Estimate stage	1	288
	Total	22	11844


Financial Rs. In lakh

No. of	Project	GOI		GOTN		Total fund	Total	% of	
project		Share	Released	Share	Released	HELDER TO SHARE THE REST	expenditure	achieve ment	
22	95389.63	17766.00	6849.27	40205.96	14085.78	20935.05	18420.00	88%	

# PROGRESS PHOTOS AHP

### **NAGOORANTHOTTAM - CHENNAI**





#### **KOVAI PUDUR- COIMBATORE**









#### **THIRU VI KA NAGAR - COIMBATORE**





## **VEERAPANDI - TIRUPPUR**









## **KULAVAIMEDU - VELLORE**









### **NAGARAJAPURAM - NAMAKKAL**







#### **KOTTAGOUNDAMPATTY - SALEM**









3()

#### **AYYAMPERUMALPATTY - SALEM**





#### **VELLAKUTTAI - SALEM**





#### **MUTHAMPALAYAM - ERODE**









#### **POONGA NAGAR - MADURAI**





#### 2c. Fund Release status

									Rs. in Lakh
Vertic	CSMC No. 0		No. of	Project	Project Gol		Go	Total Fund	
al	meeting	projects	units	cost	Share	Released	Share	Released	released
III -	3 <sup>rd</sup> 18.11.15	6	2916	23331.43	4374.00	1749.60	14580.00	5832.00	7581.60
AHP	4 <sup>th</sup> 21.12.15	2	108	758.39	162.00	64.80	546.15	218.46	283.26
IV - BLC	21.12.15	12	7513	15777.30	11269.50	4507.80	4507.80	1803.12	6310.92
III- AHP	5 <sup>th</sup>	11	7204	57175.81	10806.00	4322.40	20634.41	8253.78	12576.18
IV- BLC	25.01.16	166	16272	44116.00	24408.00	9763.20	9763.20	3905.28	13668.48

## 2c. Fund Release status - (contd.,)

Rs. in Lakh

Vertic	ertic CSMC No. of		No. of	Project	G	Gol		GoTN		
al	meeting	projects	units	cost	Share	Released	Share	Released	released	
III - AHP	9 <sup>th</sup>	2	1328	10956.00	1992.00	777.27	2739.00	0.00	777.27	
IV - BLC	26.05.16	20.03.10	7	3193	9579.00	4789.50	1746.80	1915.80	0.00	1746.80
IV - BLC	10 <sup>th</sup> 22.07.16	13	5965	17895.00	8947.50	0.00	3579.00	0.00	0.00	
III- AHP	13 <sup>th</sup> 30.9.16	1	288	3168.00	432.00	0	1706.00	0	0	
IV- BLC	30.3.10	25	11242	34246.00	16863.00	0	6745.20	0	0	
T	otal	245	56029	217002.93	84043.50	22931.87	66716.56	20012.64	42944.51	

#### 3. Status of MIS entry, Geotagging & PFMS

#### a. MIS Entry & Geo-tagging

No. of approved Projects : 245 ( 223 BLC & 22 AHP)

No. of beneficiaries : 56029 (44185 BLC & 11844 AHP)

MIS entry uploaded : 56029 (44185 BLC & 11844 AHP)

No. of units geo-tagged : 12636

Point accepted : 5906

#### b. PFMS

- TNSCB opened an exclusive account for HFA (HDFC Bank)
- Registration of PFMS carried out
- Registration of PFMS by other implementing agencies in progress

### 4. Mandatory Conditions

SI No	Mandatory Conditions	Time line as per MoU	Present status
1	States/UTs shall make remove the	Already in force	- m
	requirement of separate Non		
	Agricultural (NA) Permission in case		
	land falls in the residential zone		
	earmarked in Master Plan of city /		
	Town.		
2	States/UTs shall prepare/amend their	Already compiled in light	10% of land is reserved for EWS
	Master Plans earmarking land for	of provision of FSI	/ LIG housing in the layouts
	Affordable Housing.	benefits to the project	exceeding an extent of
		promoting EWS / LIG	10,000 Sqm
		housing in general	50% additional FSI for EWS / LIG
		across the planning and	housing if the plinth area is less
		non planning areas.	than 30 Sqm / unit.
			30% additional FSI for EWS / LIG
			housing if the plinth area is not
			more than 50 Sqm per unit

SI No	Mandatory Conditions	Time line as per MoU	Present status
3	A System should be put in place to ensure single-window, time bound clearance for layout approval and building permissions at ULB level	2018-19	Proposal in under process by CMDA & DTCP (Approving authorities). Consultative meeting convened by the secy.to Hg.& U.D.Dept., in the month of June & August 2016.
4	States/UTs shall adopt pre-approved building plans and layout approval system for EWS/LIG housing or exempt approval for houses below certain built up area or plot area.	2018-19	A meeting convened by the Secy. to Hg. & U.D.Dept., in the month of August 2016 with all the housing departments and accordingly a proposal has been sent by TNSCB to the Government. The proposal is under consideration in Government for deemed building permission and layout approval for EWS / LIG housing.

SI No	Mandatory Conditions	Time line as per MoU	Present status
5	States/UTs shall legislate or amend existing rental laws on the lines of model Tenancy Act circulated by the first party.	2019-20	Consultative meetings convened by the Secretary, Housing ad Urban Development Department during April 2016 with all the housing departments. The amendments required to suit the State have been discussed and is under finalization by the Government.
6	States/UTs shall provide additional Floor Area Ratio (FAR) / Floor Space Index (FSI) / Transferable Development Rights (TDR) and relax density norms for slum redevelopment and low cost housing, if required.	2018-19	A meeting was convened in the month of August 2016 by the Principal Secretary / Managing Director, TNSCB along with Housing Board and representatives of CREDAI (Private Developers). To involve their participation in EWS and LIG houses. A proposal has been submitted by the private developers and it is under scrutiny.













#### 5.DPRs PROPOSED FOR APPROVAL IN 15th CSMC

#### Rs in Lakh

の一般というないという	Vertical	No. of projects	No. of tenements / houses	Project cost	GOI share	GoTN share	Beneficiary share
NAME OF STREET	III - AHP	3	4192	35626.43	6288.00	21199.58	8138.85
りのことなっている。	IV - BLC	426	109135	335802.00	163706.00	65481.00	106618.00
THE NAME OF	Total	429	113327	371428.03	169990.50	86680.58	114756.95



#### **Tamil Nadu - Profile**





Districts	32
Area	1,30,000 Sq.Km.
Population	7.21 Cr.
Male	3.61 Cr.
Female	3.60 Cr.
Rural Population	51.60%
<b>Urban Population</b>	48.40%
No.of Assembly constituencies	234
No.of Parliament constituencies	39
	47

#### 5 a. DPRs under Vertical IV - BLC

SI. No	Name of the City	Corp Dn./ Ward No	Name of the Scheme	No. of units scheme wise	No of units	Project cost	Gol Grant Share	GoTN Share	Beneficia ry Share
1	Vertical - IV - Ben	eficiary Led	Individual Construction						
1	Chennai	45	Bakthavachalam Colony	146	146	438.00	219.00	87.60	131.40
	Chennai	23	Anna Ninaivu nagar	177				403.80	
2	Zone III	22	Kavangarai	226	673	2019.00	1009.50		605.70
	Lono III	23	Lakshmi Amman koil Street	270					
3	Chennai Zone III	23	Ottrai Vaadai Street	261	261	783.00	391.50	156.60	234.90
4	Chennai Zone III	31	Thiruvallvar Street	149	149	447.00	223.50	89.40	134.10
5	Chennai Zone III	31	Kannabiran Koil Street	132	132	396.00	198.00	79.20	118.80
6	Chennai Zone III	23	Gangadharan Street	143	143	429.00	214.50	85.80	128.70
		67 & 77	Ashirvathapuram	23			256.50	102.60	
			Gurusamy Nagar	52	171	513.00			
7	Chennai Zone VI		Rajathottam	31					153.90
'	Chennal Zone VI		Kannabiran Street	33	171		250.50		153.90
			Jaganathan Street	18					
			Parthasarathy Street	14					
		78	Kuravankulam	28					
			Ponappan Street	21					
8	Chennai Zone VI	73	Old Vazhaima Nagar	17	179	537.00	268.50	107.40	161.10
		77	Sundarapuram	45					
			Sivarajapuram	68					

SI. No	Name of the City	Corp Dn./ Ward No	Name of the Scheme	No. of units scheme wise	No of units	Project cost	Gol Grant Share	GoTN Share	Beneficia ry Share
			Kosappur	100					
			Ariyalur	22					
			Periyar Nagar	5					
9	Chennai Zone I	17	Thyagi viswanada dass Nagar	34	233	699.00	349.50	139.80	209.70
			Theeyambakkam	13					
			Chettimedu	38					
			Vadaperumbakkam	21					
W.50	the was well	79	Oragadam	201		W000 00 00 00 00 00 00 00 00 00 00 00 00		U2010/07/2019	
10	Chennai Zone IV	82	Munusamy Kovil Street	92	410	1230.00	615.00	246.00	369.00
			SV Nagar	117					
			Dr.Ambedkar Nagar	86					
			Vinayakapuram	5					
		171	Venkatapuram (MUDP)	6					
			New Jyothammal Nagar	20					
		172	Kalikundram	15					
			West Cannal Bank (TNUDP)	30					
		174	Bharathi Nagar (Guindy)	10					
11	Chennai Zone XIII	176	Adhi Andra Kudiyiruppu	4	248	744.00	372.00	148.80	223.20
		176	Sasthri Nagar	6					
		177	Nehru Nagar Phase I	20					
			Periyar Nagar	4					
		177	Nehru Nagar Phase II	20					

SI. No	Name of the City	Corp Dn./ Ward No	Name of the Scheme	No. of units scheme wise	No of units	Project cost	Gol Grant Share	GoTN Share	Beneficia ry Share
			Perunthalaiver Kamarajar Nagar	10					
			Bharathi Nagar (Thirvanmiyur TNUDP)	12					
			Periyakuppam	110					
			Chinnakuppam	191					
			Anna Nagar	65		2877.00		575.40	
			Ellaiamman Kovil Street	40					
			Kamallamal Nagar	104					
12	Chennai Zone II	2	Kamaraj Nagar	121	959		1438.50		863.10
	Onemia Zone ii		Kattukuppam	30	555				000.10
			Nehru Nagar	78					
			Ramamurthy Nagar	50					
			Sivanpandi Kuppam	87					
			Sasthri Nagar	31					
			Zion Nagar (Thoopravoo	52					
		144	Pillayar Koil Street	20					
		145	Perumal Koil Madha koil Street	46		438.00			
		146	Kamarajar Nagar & Ayyavu Nayakar Street	22					
13	Chennai Zone XI	147	Seemathamman Nagar, Pillayar koil Street, Ponniyamman Koil & Perumal Koil Street	25	146		219.00	87.60	131.40
		148	Othavadai Street, Pillayar Koil Street & Bhuvaneeswar Nagar	18					
		154	Naidu Street & Kambar Street	15					

SI. No	Name of the City	Corp Dn./ Ward No	Name of the Scheme	No. of units scheme wise	No of units	Project cost	Gol Grant Share	GoTN Share	Beneficia ry Share
		86	Karumbukadai	81					
		18	Veerakeralam	8					
		76	Telungupalayam	192				619.80	
		79	Lawley road	12					
		98	Podanur	20					
		95	Nanjundapuram Ittery	19		3099.00	1549.50		
	3	87	Kuniamuthur	40					
		88	Moovendhar nagar	90					
14	Coimbatore	89	Sundakkamuthur	101	1033				929.70
14		91	Kulathupalayam Phase II	28	1033	3099.00	1549.50		929.70
		91	Gandhi Nagar Phase II	11					
		91	Abdulkalam Street	12					
		91	Annai Sathya Nagar	17					
		91	Sugunapuram west	17					
		92	Sugunapuram East	177					
		92	BK Pudur	79					
	*	92	Senthamil Nagar	95					
		99	Konavaikkal Palayam	34					
		3	SM Palayam	37					
		26	Vattamalai Palayam	23					
		26	Ambedkar veethi Phase II	10					
		27	Vinayakar koil Street akkammal Colony	18					

SI. No	Name of the City	Corp Dn./ Ward No	Name of the Scheme	No. of units scheme wise	No of units	Project cost	Gol Grant Share	GoTN Share	Beneficia ry Share
		27	AD Colony part I chinna vedampatty	27					
		27	Anjugam Phase II	27					
		28	Adi Dravidar Veethi Chinna vedampatty	22					
		34	Ganthi Veethi south - Veeryampalayam	20					
		35	Chitra	11					
		58	Madurai Veeran koil Street	25					
15	Coimbatore	58	Neelikonam Palayam	25	413	1239.00	619.50	247.80	371.70
	Combatore	58	AKG Nagar	7	715	1200.00	013.30	247.00	371.70
		62	Chinna Gurusamy Street	19					
		62	Neelikonampalayam Main Road	16					
		61	Sinthu Nagar in ondipudur	20					
		61	Bharathi Nagar & Pattanam iteri in ondipudur	14					
		61	Noyal Nagar & MGR Nagar in ondipudur	15					
		61	Trichy Main Road in Singanallur	13					
		49	Sasthri Main Road in Rathinapuri	8					
		49	Thair itteri in Rathnapuri	15					
		49	Pathy gounden thottam - Rathinapuri	26					
		48	Nalver Nagar Layout - Rathinapuri	15					

SI. No	Name of the City	Corp Dn./ Ward No	Name of the Scheme	No. of units scheme wise	No of units	Project cost	Gol Grant Share	GoTN Share	Beneficia ry Share
	Madurai	24	Thirupalai	30					
		75	Madakkulam	164					
16		95	Mannar College	126	518	1554.00	777.00	310.80	466.20
		96	Thiruparankundram	173					
		100	Muthuramalingapuram	25					
17	Madurai	60	Avaniyapuram	428	520	1560.00	780.00	312.00	468.00
17	Madurai	94	Pamban Swami nagar	92	320	1300.00	700.00	312.00	400.00
18	Ramanathapura m	All wards	Ramanathapuram Municipality	786	786	2358.00	1179.00	471.60	707.40
19	Thirumangalam	All wards	Thirumangalam municipality	350	350	1050.00	525.00	210.00	315.00
20	Theni	1 to 7	Theni municipality	558	558	1674.00	837.00	334.80	502.20
21	Melur	All wards	Melur Municipality	600	600	1800.00	900.00	360.00	540.00
	ALCOHOLD DE LA	25	Bogi Street	63	231		346.50	138.60	
22	Udhagamandala		U.M.C. Colony	118		924.00			438.90
	m		Arunthatiyar Colony	50					30000000
		4	North & South kurinchi Nagar	114					
		5	Thalavaipuram	21					
		6	Ambedkar Nagar	146					
23	Thoothukudi	11	Krishnarajapuram and Muthukrishnarajapuram	173	2153	6459.00	3229.50	1291.80	1937.70
2.0	modificadi	37	Mangalapuram & Anna Nagar	121	2.00	0.00.00	0225.50	1201.00	1007.70
		4,5,6,11,13 , 19, 20, 32, 36 & 37	Non Slum urban poor	1578					
			Mettupatti	93					
			Rajiv Gandhi Nagar	91					

SI. No	Name of the City	Corp Dn./ Ward No	Name of the Scheme	No. of units scheme wise	No of units	Project cost	Gol Grant Share	GoTN Share	Beneficia ry Share
		18	Kalaingar Nagar	57					
24	Thoothukudi		Krishnarajapuram	86	2632	7896.00	3948.00	1579.20	2368.80
			Loorthammalpuram	302					
		1 to 23 & 27 to 60	Non slum urban poor	2003					
			karungulam	143					
			Thanthai Periyar Street	61					
25	Tirunelveli	34	Ambedkar Street (Mullai Nagar)	36	535	1605.00	802.50	321.00	481.50
			Beedi Colony	52					
			Non Slum urban poor	243					
		40	Manipuram slum	39					
		40	Non slum urban poor	83					
26	Tirunelveli		Baba streer	35	358	1074.00	537.00	214.80	322.20
20	Tituliciveit	43	Mahilvannathapuram Pottal	75	330	1074.00	337.00	214.00	022.20
		45	Railway Feeder Road	5					
			Non Slum urban poor	121					
		1	Arasu Colony	18					
27	Nagercoil	5	Mela Theru karai	53	1228	3684.00	1842.00	736.80	1105.20
	Nagercon	1,2,4,5,8,9, 26,27 & 36	Non Slum urban poor	1157			1042.00		
		4,6,7,12,17 , 32,33,34 & 35	Nehruji Nagar & 9 other slums	168					

5 10	N.								
SI. No	Name of the City	Corp Dn./ Ward No	Name of the Scheme	No. of units scheme wise	No of units	Project cost	Gol Grant Share	GoTN Share	Beneficia ry Share
28	Virudhunagar	2,5,6,7,9,1 0,13 to 17,19,23 to 27,30 to 36	Non slum urban poor	337	505	1515.00	757.50	303.00	454.50
29	Perambalur	9 20	Perambalur Municipality Non slum urban poor	165 112	454	1362.00	681.00	272.40	408.60
		21		177					
30	Salem	1,3,4,6 to 13, 22,35,36,3 7,	Non Slum urban poor families in Salem Corporation.	2965	2965	8895.00	4447.50	1779.00	2668.50
31	Namakkal	1 to 12,15 to 19,24,25,2 7, 28,32,33,3 4, 36 to 39	Non slum urban poor families in Namakkal Municipality.	792	792	2376.00	1188.00	475.20	712.80
32	Kumarapalayam	1 to 7,10 to 15, 17 to 22, 25 to 33	Non slum urban poor families in Kumarapalayam Municipality.	217	217	651.00	325.50	130.20	195.30
33	Pallipalayam		Pallipalayam Municipality Non Slum Area	48	48	144.00	72.00	28.80	43.20
34	Jolarpettai		Jolarpettai Non slum urban poor	1996	1996	5988.00	2994.00	1197.60	1796.40
35	Palladam	1,2,3,6,7,8, 10,11,12,& 15	other slums in Palladam Municipality	928	928	2784.00	1392.00	556.80	835.20
36	Erode	18	Kallankadu and 4 other slums	231	231	693.00	346.50	138.60	207.90
37	Colachal		Colachal	221	221	663.00	331.50	132.60	198.90
38	Kulzhithurai		Kulzhithurai	164	164	492.00	246.00	98.40	147.60

SI. No	Name of the City	Corp Dn./ Ward No	Name of the Scheme	No. of units scheme wise	No of units	Project cost	Gol Grant Share	GoTN Share	Beneficia ry Share
39	Kovilpatti		Kovilpatti	961	961	2883.00	1441.50	576.60	864.90
40	Kuthanallur		Kuthanallur	450	450	1350.00	675.00	270.00	405.00
41	Thiruvarur		Thiruvarur	200	200	600.00	300.00	120.00	180.00
42	Thiruthuraipoondi		Thiruthuraipoondi	300	300	900.00	450.00	180.00	270.00
43	Thuraiyur		Thuraiyur	66	66	198.00	99.00	39.60	59.40
44	Thuvakudi		Thuvakudi	172	172	516.00	258.00	103.20	154.80
45	Manapparai		Manapparai	101	101	303.00	151.50	60.60	90.90
46	Jayamkondam		Jayamkondam	400	400	1200.00	600.00	240.00	360.00
47	Ariyalur		Ariyalur	300	300	900.00	450.00	180.00	270.00
48	Vedaraniyam		Vedaraniyam	400	400	1200.00	600.00	240.00	360.00
49	Mayiladurai		Mayiladurai	729	729	2187.00	1093.50	437.40	656.10
50	Karur		Karur	230	230	690.00	345.00	138.00	207.00
51	Kulithalai		Kulithalai	54	54	162.00	81.00	32.40	48.60
52	Panrootti		Panrootti	400	400	1200.00	600.00	240.00	360.00
53	Cuddalore		Cuddalore	6162	6162	18486.00	9243.00	3697.20	5545.80
54	Pudukottai		Pudukottai	236	236	708.00	354.00	141.60	212.40
55	Kumbakonam		Kumbakonam	103	103	309.00	154.50	61.80	92.70
56	Pattukottai		Pattukottai	390	390	1170.00	585.00	234.00	351.00
57	Aranthangi		Aranthangi	239	239	717.00	358.50	143.40	215.10
58	Viluppuram		Viluppuram	39	39	117.00	58.50	23.40	35.10
59	Kallakurichi		Kallakurichi	216	216	648.00	324.00	129.60	194.40
60	Paramakudi		Paramakudi	732	732	2196.00	1098.00	439.20	658.80

SI. No	Name of the City	Corp Dn./ Ward No	Name of the Scheme	No. of units scheme wise	No of units	Project cost	Gol Grant Share	GoTN Share	Beneficia ry Share
61	Rameshwaram		Rameshwaram	662	662	1986.00	993.00	397.20	595.80
62	Usilampatti		Usilampatti	38	38	114.00	57.00	22.80	34.20
63	Oddanchatram		Oddanchatram	2114	2114	6342.00	3171.00	1268.40	1902.60
64	Kodaikanal		Kodaikanal	823	823	2469.00	1234.50	493.80	740.70
65	Keelakkarai		Keelakkarai	1543	1543	4629.00	2314.50	925.80	1388.70
66	Karaikkudi		Karaikkudi	86	86	258.00	129.00	51.60	77.40
67	Bodinayakkanur		Bodinayakkanur	1181	1181	3543.00	1771.50	708.60	1062.90
68	Theni-Allinagaram		Theni-Allinagaram	1049	1049	3147.00	1573.50	629.40	944.10
69	Uthagamandalam		Uthagamandalam	410	410	1230.00	615.00	246.00	369.00
70	Coonoor		Coonoor	409	409	1227.00	613.50	245.40	368.10
71	Gudalur		Gudalur	739	739	2217.00	1108.50	443.40	665.10
72	Walajapet		Walajapet	28	28	84.00	42.00	16.80	25.20
73	Arcot		Arcot	73	73	219.00	109.50	43.80	65.70
74	Ambur		Ambur	143	143	429.00	214.50	85.80	128.70
75	Thirupatthur		Thirupatthur	260	260	780.00	390.00	156.00	234.00
76	Melvishram		Melvishram	1003	1003	3009.00	1504.50	601.80	902.70
77	Arani		Arani	160	160	480.00	240.00	96.00	144.00
78	Thiruvethipuram		Thiruvethipuram	1228	1228	3684.00	1842.00	736.80	1105.20
79	Dharmapuri		Dharmapuri	2482	2482	7446.00	3723.00	1489.20	2233.80
80	Krishnagiri		Krishnagiri	2097	2097	6291.00	3145.50	1258.20	1887.30
81	Hosur		Hosur	713	713	2139.00	1069.50	427.80	641.70
82	Mettur		Mettur	1971	1971	5913.00	2956.50	1182.60	1773.90

SI. No	Name of the City	Corp Dn./ Ward No	Name of the Scheme	No. of units scheme wise	No of units	Project cost	Gol Grant Share	GoTN Share	Beneficia ry Share
83	Narasingapuram		Narasingapuram	468	468	1404.00	702.00	280.80	421.20
84	Thiruvallur		Thiruvallur	209	209	627.00	313.50	125.40	188.10
85	Poonamallee		Poonamallee	68	68	204.00	102.00	40.80	61.20
86	Udumalaipettai		Udumalaipettai	311	311	933.00	466.50	186.60	279.90
87	Pollachi		Pollachi	346	346	1038.00	519.00	207.60	311.40
88	valparai		valparai	52	52	156.00	78.00	31.20	46.80
89	Meetupalayam		Meetupalayam	54	54	162.00	81.00	32.40	48.60
90	Kancheepuram		Kancheepuram	55	55	165.00	82.50	33.00	49.50
Tow	n panchayats								
		2,1	Uuthukadu Road	7					
91	Suleeswaranpatti TP	3	Harijans Colony	27	134	402.00	201.00	80.40	120.60
3.		6,1	Kottur Road	43	154	402.00			120.00
		10	Alagapuri veethi	57					
		1	JJ Nagar	6					
		1	Mayilvaram	11					
		3	Madathur	6					
		3	Ambedhkar nagar	5					
		4	NG Pudur	12					
		5	Puthu Nagar	17					
92	Sankaramanallur	6	Stalin Veethi	25		000.00	246.50	400.00	400.00
92	TP	6,7	Ambedkar Colony	23	211	633.00	316.50	126.60	189.90
		8	Nehru Street	7					
		7,9	Kolummam	15	1				
		9	Samathuvapuram	7					
		9	Jeeva Veethi	10					
		9	Andipatti Road	15					
		10 - 15	Ruthrapalayam	52					

SI. No	Name of the City	Corp Dn./ Ward No	Name of the Scheme	No. of units scheme wise	No of units	Project cost	Gol Grant Share	GoTN Share	Beneficia ry Share
		13	Annuppar Gounder Street	5					
		18	Madurai Veeran koil Street	10					
		18	Narashimma Nagar	9					
		18	Chinnappapalayam	5					
		4,7,10 & 12	polica station Road	16					
		4	Raja Veethi	54					
		5,8	Ganeshpuram	12					
95	Madathukulam TP	11	Krishnavaram	19	98	294.00	147.00	58.80	88.20
		13,16	Vedapattipirivu	6					
		18	South Kannadipudur	7					
96	Padaiveedu TP	All wards	Non slum urban poor in Padaiveedu Town Panchayat	162	162	486.00	243.00	97.20	145.80
97	Aalampalayam TP		Non slum urban poor in Aalampalayam Town Panchayat	99	99	297.00	148.50	59.40	89.10
		Total A	<b>l</b> s	58965	58965	177126.00	88447.50	35379.00	53299.50

SI. No	Name of the City	Corp Dn./ Ward No	Name of the Scheme	No. of units scheme wise	No of units	Project cost	Gol Grant Share	GoTN Share	Beneficia ry Share
	ctorate of Town Pa								
98	Anjugramam	All wards	Anjugramam	272	272	856.80	408.00	163.20	285.60
99	Keezhkulam	All wards	Keezhkulam	258	258	812.70	387.00	154.80	270.90
100	Villukuri	All wards	Villukuri	103	103	324.45	154.50	61.80	108.15
101	Mulagumudu	All wards	Mulagumudu	345	345	1086.75	517.50	207.00	362.25
102	Puthukadai	All wards	Puthukadai	154	154	485.10	231.00	92.40	161.70
103	Nalloor	All wards	Nalloor	259	259	815.85	388.50	155.40	271.95
104	Kaliyakkavilai	All wards	Kaliyakkavilai	353	353	1111.95	529.50	211.80	370.65
105	Boothappandi	All wards	Boothappandi	213	213	670.95	319.50	127.80	223.65
106	Thingalnager	All wards	Thingalnager	121	121	381.15	181.50	72.60	127.05
107	Aralvoimozhi	All wards	Aralvoimozhi	26	26	81.90	39.00	15.60	27.30
108	Arumanai	All wards	Arumanai	62	62	195.30	93.00	37.20	65.10
109	Palapallam	All wards	Palapallam	137	137	431.55	205.50	82.20	143.85
110	Edaicode	All wards	Edaicode	213	213	670.95	319.50	127.80	223.65
111	Unnamalaikadai	All wards	Unnamalaikadai	39	39	122.85	58.50	23.40	40.95
112	Kumarapuram	All wards	Kumarapuram	198	198	623.70	297.00	118.80	207.90
113	Pacode	All wards	Pacode	186	186	585.90	279.00	111.60	195.30
114	Mylaudy	All wards	Mylaudy	115	115	362.25	172.50	69.00	120.75
115	Kothanalloor	All wards	Kothanalloor	130	130	409.50	195.00	78.00	136.50
116	Neyyoor	All wards	Neyyoor	65	65	204.75	97.50	39.00	68.25
117	Azhakiyapanipura	All wards	Azhakiyapanipuram	85	85	267.75	127.50	51.00	89.25
118	Kottaram	All wards	Kottaram	170	170	535.50	255.00	102.00	178.50
119	Ganapathipuram	All wards	Ganapathipuram	482	482	1518.30	723.00	289.20	506.10
120	Agasteeswaram	All wards	Agasteeswaram	153	153	481.95	229.50	91.80	160.65
121	Thengamputhoor	All wards	Thengamputhoor	87	87	274.05	130.50	52.20	91.35
122	Thazhakudy	All wards	Thazhakudy	23	23	72.45	34.50	13.80	24.15

				No. of					
SI.	Name of the City	Corp Dn./	Name of the Scheme	units	No of	Project	Gol Grant	GoTN	Beneficia
No	Name of the City	Ward No	Name of the Scheme	scheme	units	cost	Share	Share	ry Share
				wise					
-	Palugal	All wards	Palugal	227	227	715.05	340.50	136.20	238.35
124	Vilavoor	All wards	Vilavoor	346	346	1089.90	519.00	207.60	363.30
125	Kollemcode	All wards	Kollemcode	345	345	1086.75	517.50	207.00	362.25
126	Valvachagostam	All wards	Valvachagostam	137	137	431.55	205.50	82.20	143.85
127	Puthalam	All wards	Puthalam	164	164	516.60	246.00	98.40	172.20
128	Killiyoor	All wards	Killiyoor	135	135	425.25	202.50	81.00	141.75
129	Thiruvithancode	All wards	Thiruvithancode	78	78	245.70	117.00	46.80	81.90
130	Theroor	All wards	Theroor	194	194	611.10	291.00	116.40	203.70
131	Kulasekaram	All wards	Kulasekaram	90	90	283.50	135.00	54.00	94.50
132	Vellimalai	All wards	Vellimalai	140	140	441.00	210.00	84.00	147.00
133	Kadayal	All wards	Kadayal	128	128	403.20	192.00	76.80	134.40
134	Thiruvattar	All wards	Thiruvattar	514	514	1619.10	771.00	308.40	539.70
135	Mandaikadu	All wards	Mandaikadu	107	107	337.05	160.50	64.20	112.35
136	Kallukuttam	All wards	Kallukuttam	112	112	352.80	168.00	67.20	117.60
137	Manavalakurichi	All wards	Manavalakurichi	67	67	211.05	100.50	40.20	70.35
138	Eraniel	All wards	Eraniel	80	80	252.00	120.00	48.00	84.00
139	Reethapuram	All wards	Reethapuram	152	152	478.80	228.00	91.20	159.60
140	Ponmanai	All wards	Ponmanai	235	235	740.25	352.50	141.00	246.75
141	Thiruparappu	All wards	Thiruparappu	327	327	1030.05	490.50	196.20	343.35
142	Verkilambi	All wards	Verkilambi	200	200	630.00	300.00	120.00	210.00
143	Kanniyakumari	All wards	Kanniyakumari	54	54	170.10	81.00	32.40	56.70
144	Thenthamaraikula	All wards	Thenthamaraikulam	139	139	437.85	208.50	83.40	145.95
145	Attoor	All wards	Attoor	120	120	378.00	180.00	72.00	126.00
146	Lakkampatti	All wards	Lakkampatti	236	236	743.40	354.00	141.60	247.80
147	Ariyappampalayaı	All wards	Ariyappampalayam	70	70	220.50	105.00	42.00	73.50
148	Appakudal	All wards	Appakudal	92	92	289.80	138.00	55.20	96.60
149	Kugalur	All wards	Kugalur	76	76	239.40	114.00	45.60	79.80
150	Athani	All wards	Athani	32	32	100.80	48.00	19.20	33.60
151	Jambai	All wards	Jambai	108	108	340.20	162.00	64.80	113.40

SI. No	Name of the City	Corp Dn./ Ward No	Name of the Scheme	No. of units scheme wise	No of units	Project cost	Gol Grant Share	GoTN Share	Beneficia ry Share
152	Chennasamudhra	All wards	Chennasamudhram	37	37	116.55	55.50	22.20	38.85
153	Kodumudi	All wards	Kodumudi	54	54	170.10	81.00	32.40	56.70
154	Vengambur	All wards	Vengambur	54	54	170.10	81.00	32.40	56.70
155	Bhavanisagar	All wards	Bhavanisagar	41	41	129.15	61.50	24.60	43.05
156	Unjalur	All wards	Unjalur	11	11	34.65	16.50	6.60	11.55
157	Salangapalayam	All wards	Salangapalayam	34	34	107.10	51.00	20.40	35.70
158	P.Mettupalayam	All wards	P.Mettupalayam	45	45	141.75	67.50	27.00	47.25
159	Vellottamparappu	All wards	Vellottamparappu	38	38	119.70	57.00	22.80	39.90
160	Vaniputhur	All wards	Vaniputhur	25	25	78.75	37.50	15.00	26.25
161	Periyakodiveri	All wards	Periyakodiveri	23	23	72.45	34.50	13.80	24.15
162	Elathur	All wards	Elathur	26	26	81.90	39.00	15.60	27.30
163	Perundurai	All wards	Perundurai	58	58	182.70	87.00	34.80	60.90
164	Nasiyanur	All wards	Nasiyanur	206	206	648.90	309.00	123.60	216.30
165	Chennimalai	All wards	Chennimalai	75	75	236.25	112.50	45.00	78.75
166	Chithode	All wards	Chithode	20	20	63.00	30.00	12.00	21.00
167	Karumandichelli palayam	All wards	Karumandichellipalayam	27	27	85.05	40.50	16.20	28.35
168	Kanjikovil	All wards	Kanjikovil	29	29	91.35	43.50	17.40	30.45
169	Avalpoondurai	All wards	Avalpoondurai	32	32	100.80	48.00	19.20	33.60
170	kollan Kovil	All wards	kollan Kovil	26	26	81.90	39.00	15.60	27.30
171	Nallampatti	All wards	Nallampatti	28	28	88.20	42.00	16.80	29.40
172	Pethampalayam	All wards	Pethampalayam	25	25	78.75	37.50	15.00	26.25
173	Arachalur	All wards	Arachalur	74	74	233.10	111.00	44.40	77.70
174	Pallapalayam	All wards	Pallapalayam	63	63	198.45	94.50	37.80	66.15
175	Anthiyur	All wards	Anthiyur	7	7	22.05	10.50	4.20	7.35
176	Olagadam	All wards	Olagadam	12	12	37.80	18.00	7.20	12.60
177	Ammapettai	All wards	Ammapettai	63	63	198.45	94.50	37.80	66.15
178	Nerinjipetai	All wards	Nerinjipetai	67	67	211.05	100.50	40.20	70.35
179	Vadugapatti	All wards	Vadugapatti	63	63	198.45	94.50	37.80	66.15
180	кетрапаскепра	All wards	Kembanaickenpalayam	20	20	63.00	30.00	12.00	21.00

SI. No	Name of the City	Corp Dn./ Ward No	Name of the Scheme	No. of units scheme wise	No of units	Project cost	Gol Grant Share	GoTN Share	Beneficia ry Share
181	Sivagiri	All wards	Sivagiri	70	70	220.50	105.00	42.00	73.50
182	Modakkurichi	All wards	Modakkurichi	20	20	63.00	30.00	12.00	21.00
183	Nambiyur	All wards	Nambiyur	69	69	217.35	103.50	41.40	72.45
184	Kilampadi	All wards	Kilampadi	53	53	166.95	79.50	31.80	55.65
185	Ruthravathi	All wards	Ruthravathi	55	55	173.25	82.50	33.00	57.75
186	Uthukuli	All wards	Uthukuli	12	12	37.80	18.00	7.20	12.60
187	Mulanur	All wards	Mulanur	137	137	431.55	205.50	82.20	143.85
188	Samalapuram	All wards	Samalapuram	25	25	78.75	37.50	15.00	26.25

SI. No	Name of the City	Corp Dn./ Ward No	Name of the Scheme	No. of units scheme wise	No of units	Project cost	Gol Grant Share	GoTN Share	Beneficia ry Share
189	Muthur	All wards	Muthur	50	50	157.50	75.00	30.00	52.50
190	Avinashi	All wards	Avinashi	8	8	25.20	12.00	4.80	8.40
191	Kaniyur	All wards	Kaniyur	4	4	12.60	6.00	2.40	4.20
192	Kolathupalayam	All wards	Kolathupalayam	65	65	204.75	97.50	39.00	68.25
193	Aduthurai	All wards	Aduthurai	54	54	170.10	81.00	32.40	56.70
194	Melattur	All wards	Melattur	60	60	189.00	90.00	36.00	63.00
195	Sholapuram	All wards	Sholapuram	53	53	166.95	79.50	31.80	55.65
196	Thirubuvanam	All wards	Thirubuvanam	38	38	119.70	57.00	22.80	39.90
197	Thirunageswaram	All wards	Thirunageswaram	63	63	198.45	94.50	37.80	66.15
198	Veppathur	All wards	Veppathur	67	67	211.05	100.50	40.20	70.35
199	Ayyampettai	All wards	Ayyampettai	55	55	173.25	82.50	33.00	57.75
200	weiatnirupoomtn	All wards	Melathirupoomthuruthi	60	60	189.00	90.00	36.00	63.00
201	Ammapettai	All wards	Ammapettai	366	366	1152.90	549.00	219.60	384.30
202	Darasuram	All wards	Darasuram	55	55	173.25	82.50	33.00	57.75
203	Thiruvaiyuru	All wards	Thiruvaiyuru	93	93	292.95	139.50	55.80	97.65
204	Devarshola	All wards	Devarshola	10	10	50.00	15.00	6.00	29.00
205	Kotagiri	All wards	Kotagiri	93	93	465.00	139.50	55.80	269.70
206	Ketti	All wards	Ketti	35	35	175.00	52.50	21.00	101.50
207	Sholur	All wards	Sholur	40	40	200.00	60.00	24.00	116.00
208	Kilkundah	All wards	Kilkundah	40	40	200.00	60.00	24.00	116.00
209	Naduvattam	All wards	Naduvattam	128	128	640.00	192.00	76.80	371.20
210	R.Pudupatty	1-15	R.Pudupatty	106	106	333.90	159.00	63.60	111.30
211	Vengarai	1-15	Vengarai	42	42	132.30	63.00	25.20	44.10
212	Pandamangalam	1-15	Pandamangalam	46	46	144.90	69.00	27.60	48.30

SI. No	Name of the City	Corp Dn./ Ward No	Name of the Scheme	No. of units scheme wise	No of units	Project cost	Gol Grant Share	GoTN Share	Beneficia ry Share
213		All wards	Sendamangalam	70	70	220.50	105.00	42.00	73.50
214	Kalappanaickenp	All wards	Kalappanaickenpatty	36	36	113.40	54.00	21.60	37.80
215	Namagiripettai	All wards	Namagiripettai	74	74	233.10	111.00	44.40	77.70
216	Pillanallur	1-15	Pillanallur	29	29	91.35	43.50	17.40	30.45
217	Seerapalli	1-15	Seerapalli	70	70	220.50	105.00	42.00	73.50
218	Pattanam	All wards	Pattanam	110	110	346.50	165.00	66.00	115.50
219	Kurumbalur	All wards	Kurumbalur	149	149	469.35	223.50	89.40	156.45
220	Arumbavur	1-15	Arumbavur	312	312	982.80	468.00	187.20	327.60
221	Poolambadi	1-15	Poolambadi	355	355	1118.25	532.50	213.00	372.75
222	Udayarpalayam	All wards	Udayarpalayam	220	220	693.00	330.00	132.00	231.00
223	Varadharajanpetta	All wards	Varadharajanpettai	256	256	806.40	384.00	153.60	268.80
224	Annamalainagar	All wards	Annamalainagar	11	11	34.65	16.50	6.60	11.55
225	Kattumannarkovil	All wards	Kattumannarkovil	569	569	1792.35	853.50	341.40	597.45
226	Pennadam	All wards	Pennadam	227	227	715.05	340.50	136.20	238.35
227	Thittagudi	All wards	Thittagudi	158	158	497.70	237.00	94.80	165.90
228	Bhuvanagiri	All wards	Bhuvanagiri	134	134	422.10	201.00	80.40	140.70
229	Killai	All wards	Killai	50	50	157.50	75.00	30.00	52.50
230	Vadalur	All wards	Vadalur	114	114	359.10	171.00	68.40	119.70
231	Kurinjipadi	All wards	Kurinjipadi	264	264	831.60	396.00	158.40	277.20
232	Srimushnam	All wards	Srimushnam	115	115	362.25	172.50	69.00	120.75
233	Thorapadi	All wards	Thorapadi	100	100	315.00	150.00	60.00	105.00
234	Melapattampakkan	All wards	Melapattampakkam	50	50	157.50	75.00	30.00	52.50
235	Parangipettai	All wards	Parangipettai	110	110	346.50	165.00	66.00	115.50
236	Sethiyathoppu	All wards	Sethiyathoppu	49	49	154.35	73.50	29.40	51.45
237	Harur	1-18	Harur	130	130	409.50	195.00	78.00	136.50
238	Palacode	1-18	Palacode Town panchayat	157	157	494.55	235.50	94.20	164.85
239	Pappireddipatti	1-15	Pappireddipatti	166	166	522.90	249.00	99.60	174.30
240	Papparapatti	1-15	Papparapatti	149	149	469.35	223.50	89.40	156.45
241	Pennagaram	1-18	Pennagaram	187	187	589.05	280.50	112.20	196.35

SI. No	Name of the City	Corp Dn./ Ward No	Name of the Scheme	No. of units scheme wise	No of units	Project cost	Gol Grant Share	GoTN Share	Beneficia ry Share
242	Karimangalam	1-15	Karimangalam	174	174	548.10	261.00	104.40	182.70
243	Bargur	1-15	Bargur	177	177	557.55	265.50	106.20	185.85
244	Uthangarai	1-15	Uthangarai	153	153	481.95	229.50	91.80	160.65
245	Denkanikottai	1-18	Denkanikottai	496	496	1562.40	744.00	297.60	520.80
246	Punjai Thottakkuruchi	1-15	Punjai Thottakkuruchi	23	23	72.45	34.50	13.80	24.15
247	Punjai Pugalur	1-18	Punjai Pugalur	24	24	75.60	36.00	14.40	25.20
248	Pulliyur	1-15	Pulliyur	128	128	403.20	192.00	76.80	134.40
249	PJ Cholapuram	1-15	PJ Cholapuram	115	115	362.25	172.50	69.00	120.75
250	Pallapatti	1-18	Pallapatti	30	30	94.50	45.00	18.00	31.50
251	Nangavaram	1-18	Nangavaram	120	120	378.00	180.00	72.00	126.00
252	Marudur	1-15	Marudur	108	108	340.20	162.00	64.80	113.40
253	Krishnarayapuram	1-15	Krishnarayapuram	84	84	264.60	126.00	50.40	88.20
254	Sholavandan	1-18	Sholavandan Town Panchay	106	106	333.90	159.00	63.60	111.30
255	Elumalai	1-15	Elumalai Town Panchayat	89	89	280.35	133.50	53.40	93.45
256	Alanganallur	1-15	Alanganallur Town Panchay	102	102	321.30	153.00	61.20	107.10
257	Thathiengarpet	1-15	Thathiengarpet	37	37	116.55	55.50	22.20	38.85
258	Kattuputhur	1-15	Kattuputhur	43	43	135.45	64.50	25.80	45.15
259	Mettupalayam	1-15	Mettupalayam	60	60	189.00	90.00	36.00	63.00
260	Sirugamani	1-15	Urban poor Families	178	178	560.70	267.00	106.80	186.90
261	Balakrishnapatty	1-15	Balakrishnapatty Town Panchayat	353	353	1111.95	529.50	211.80	370.65
262	S Kannanur	1-15	S Kannanur Town Panchaya	112	112	352.80	168.00	67.20	117.60
263	Ponnampatty	1-15	Ponnampatti Town Panchay	108	108	340.20	162.00	64.80	113.40
264	Pullambadi	1-15	Pullambadi Town Panchayat	220	220	693.00	330.00	132.00	231.00
265	Lalgudi	1-18	Lalgudi Town Panchayat	85	85	267.75	127.50	51.00	89.25
266	Kallakudi	1-15	Kallakudi Town Panchayat	72	72	226.80	108.00	43.20	75.60
267	Poovalur	1-15	Poovalur Town Panchayat	107	107	337.05	160.50	64.20	112.35
268	Uppiliapuram	1-15	Uppiliapuram Town Panchay	63	63	198.45	94.50	37.80	66.15
269	Manachanallur	1-15	Manachanallur Town Pancha	46	46	144.90	69.00	27.60	48.30

SI. No	Name of the City	Corp Dn./ Ward No	Name of the Scheme	No. of units scheme wise	No of units	Project cost	Gol Grant Share	GoTN Share	Beneficia ry Share
270	Thiruppuvanam	All wards	Thiruppuvanam	114	114	359.10	171.00	68.40	119.70
271	Thiruppathur	All wards	Thiruppathur	28	28	88.20	42.00	16.80	29.40
272	Nerkuppai	All wards	Nerkuppai	50	50	157.50	75.00	30.00	52.50
273	Kamuthi	All wards	Kamuthi	38	38	119.70	57.00	22.80	39.90
274	Sayalkudi	All wards	Sayalkudi	56	56	176.40	84.00	33.60	58.80
275	Mudukulthur	All wards	Mudukulthur	49	49	154.35	73.50	29.40	51.45
276	Thondi	All wards	Thondi	86	86	270.90	129.00	51.60	90.30
277	Mandapam	All wards	Mandapam	93	93	292.95	139.50	55.80	97.65
278	Valangaiman	All wards	Valangaiman	150	150	472.50	225.00	90.00	157.50
279	Kodavasal	All wards	Kodavasal	50	50	157.50	75.00	30.00	52.50
280	Muthupet	All wards	Muthupet	24	24	75.60	36.00	14.40	25.20
281	Koradachery	All wards	Koradachery	140	140	441.00	210.00	84.00	147.00
282	Needamangalam	All wards	Needamangalam	47	47	148.05	70.50	28.20	49.35
283	Nannilam	All wards	Nannilam	120	120	378.00	180.00	72.00	126.00
284	Arimalam	All wards	Arimalam	127	127	400.05	190.50	76.20	133.35
285	Ponnamaravathy	All wards	Ponnamaravathy	107	107	337.05	160.50	64.20	112.35
286	Karambakkudi	All wards	Karambakkudi	246	246	774.90	369.00	147.60	258.30
287	Annavasal	All wards	Annavasal	212	212	667.80	318.00	127.20	222.60
288	Illuppur	All wards	Illuppur	230	230	724.50	345.00	138.00	241.50
289	Keeramangalam	All wards	Keeramangalam	205	205	645.75	307.50	123.00	215.25
290	Thevaram	All wards	Thevaram	52	52	163.80	78.00	31.20	54.60
291	Thenkarai	All wards	Thenkarai	89	89	280.35	133.50	53.40	93.45
292	Kadambur	All wards	Kadambur	143	143	450.45	214.50	85.80	150.15
293	Kanam	All wards	Kanam	102	102	321.30	153.00	61.20	107.10
294	Ettayapuram	All wards	Ettayapuram	130	130	409.50	195.00	78.00	136.50
295	Tiruchendur	All wards	Tiruchendur	174	174	548.10	261.00	104.40	182.70
296	Karunguzhi	All wards	Karunguzhi	471	471	1483.65	706.50	282.60	494.55
297	Kundrathur	All wards	Kundrathur	60	60	189.00	90.00	36.00	63.00
298	Mangadu	All wards	Mangadu	110	110	346.50	165.00	66.00	115.50

SI. No	Name of the City	Corp Dn./ Ward No	Name of the Scheme	No. of units scheme wise	No of units	Project cost	Gol Grant Share	GoTN Share	Beneficia ry Share
299	Thiruneermalai	All wards	Thiruneermalai	160	160	504.00	240.00	96.00	168.00
300	hirukazhukundrar	All wards	Thirukazhukundram	296	296	932.40	444.00	177.60	310.80
301	Achirapakkam	All wards	Achirapakkam	345	345	1086.75	517.50	207.00	362.25
302	Sriperumbudur	All wards	Sriperumbudur	95	95	299.25	142.50	57.00	99.75
303	Uthiramerur	All wards	Uthiramerur	704	704	2217.60	1056.00	422.40	739.20
304	Edaikazhinadu	All wards	Edaikazhinadu	1000	1000	3150.00	1500.00	600.00	1050.00
305	Walajabad	All wards	Walajabad	182	182	573.30	273.00	109.20	191.10
306	Podhaturpet	All wards	Podhaturpet	142	142	447.30	213.00	85.20	149.10

SI. No	Name of the City	Corp Dn./ Ward No	Name of the Scheme	No. of units scheme wise	No of units	Project cost	Gol Grant Share	GoTN Share	Beneficia ry Share
307	Pallipattu	All wards	Pallipattu	195	195	614.25	292.50	117.00	204.75
308	Uthukottai	All wards	Uthukottai	29	29	91.35	43.50	17.40	30.45
309	Naravarikuppam	All wards	Naravarikuppam	28	28	88.20	42.00	16.80	29.40
310	Arani	All wards	Arani	55	55	173.25	82.50	33.00	57.75
311	Thirumazhisai	All wards	Thirumazhisai	60	60	189.00	90.00	36.00	63.00
312	Minjur	All wards	Minjur	40	40	126.00	60.00	24.00	42.00
313	Ponneri	All wards	Ponneri	34	34	107.10	51.00	20.40	35.70
314	Gummidipoondi	All wards	Gummidipoondi	172	172	541.80	258.00	103.20	180.60
315	Kalambur	All wards	Kalambur	51	51	160.65	76.50	30.60	53.55
316	Polur	All wards	Polur	59	59	185.85	88.50	35.40	61.95
317	Vikkiravandi	All wards	Vikkiravandi	21	21	66.15	31.50	12.60	22.05
318	Ananthapuram	All wards	Ananthapuram	20	20	63.00	30.00	12.00	21.00
319	Gingee	All wards	Gingee	60	60	189.00	90.00	36.00	63.00
320	Thiruvennainallur	All wards	Thiruvennainallur	97	97	305.55	145.50	58.20	101.85
321	Manalurpet	All wards	Manalurpet	166	166	522.90	249.00	99.60	174.30
322	Sankarapuram	All wards	Sankarapuram	179	179	563.85	268.50	107.40	187.95
323	Marakkanam	All wards	Marakkanam	244	244	768.60	366.00	146.40	256.20
324	Chinnalapatty	All wards	Chinnalapatty	160	160	504.00	240.00	96.00	168.00
325	Ayyampalayam	All wards	Ayyampalayam	88	88	277.20	132.00	52.80	92.40
326	Vedasandur	All wards	Vedasandur	33	33	103.95	49.50	19.80	34.65
327	Keeranur	All wards	Keeranur	104	104	327.60	156.00	62.40	109.20
328	Neikkarapatti	All wards	Neikkarapatti	114	114	359.10	171.00	68.40	119.70
329	Vathalagundu	All wards	Vathalagundu	123	123	387.45	184.50	73.80	129.15
330	Palayam	All wards	Palayam	155	155	488.25	232.50	93.00	162.75
331	Ayyalur	All wards	Ayyalur	453	453	1426.95	679.50	271.80	475.65
332	Sithayankottai	All wards	Sithayankottai	118	118	371.70	177.00	70.80	123.90
333	Vadamadurai	All wards	Vadamadurai	643	643	2025.45	964.50	385.80	675.15
334	Pannaikadu	All wards	Pannaikadu	105	105	330.75	157.50	63.00	110.25
335	Balasamuthiram	All wards	Balasamuthiram	364	364	1146.60	546.00	218.40	382.20

SI. No	Name of the City	Corp Dn./ Ward No	Name of the Scheme	No. of units scheme wise	No of units	Project cost	Gol Grant Share	GoTN Share	Beneficia ry Share
336	Sriramapuram	All wards	Sriramapuram	369	369	1162.35	553.50	221.40	387.45
337	Agaram	All wards	Agaram	285	285	897.75	427.50	171.00	299.25
338	Natham	All wards	Natham	186	186	585.90	279.00	111.60	195.30
339	Thittachery	All wards	Thittachery	145	145	456.75	217.50	87.00	152.25
340	Thalainayar	All wards	Thalainayar	78	78	245.70	117.00	46.80	81.90
341	Kilvelur	All wards	Kilvelur	117	117	368.55	175.50	70.20	122.85
342	Vaitheeswarankoil	All wards	Vaitheeswarankoil	28	28	88.20	42.00	16.80	29.40
343	Tharangambadi	All wards	Tharangambadi	94	94	296.10	141.00	56.40	98.70
344	Manalmedu	All wards	Manalmedu	112	112	352.80	168.00	67.20	117.60
345	Kuutalam	All wards	Kuutalam	205	205	645.75	307.50	123.00	215.25
346	Velankanni	All wards	Velankanni	5	5	15.75	7.50	3.00	5.25
347	Amoor	All wards	Amoor	68	68	214.20	102.00	40.80	71.40
348	Nemili	All wards	Nemili	123	123	387.45	184.50	73.80	129.15
349	Thakkolam	All wards	Thakkolam	198	198	623.70	297.00	118.80	207.90
350	Kalavai	All wards	Kalavai	159	159	500.85	238.50	95.40	166.95
351	Sholinghur	All wards	Sholinghur	154	154	485.10	231.00	92.40	161.70
352	Panapakkam	All wards	Panapakkam	133	133	418.95	199.50	79.80	139.65
353	Pallikonda	All wards	Pallikonda	74	74	233.10	111.00	44.40	77.70
354	Pennathur	All wards	Pennathur	107	107	337.05	160.50	64.20	112.35

SI. No	Name of the City	Corp Dn./ Ward No	Name of the Scheme	No. of units scheme wise	No of units	Project cost	Gol Grant Share	GoTN Share	Beneficia ry Share
355	Thimiri	All wards	Thimiri	116	116	365.40	174.00	69.60	121.80
356	Alangayam	1-15	Alangayam	634	634	1997.10	951.00	380.40	665.70
357	Udhaiyendram	1-15	Udhaiyendram	632	632	1990.80	948.00	379.20	663.60
358	Natrampalli	1-15	Natrampalli	150	150	472.50	225.00	90.00	157.50
359	Odakathur	1-15	Odakathur	245	245	771.75	367.50	147.00	257.25
360	Melaseval	1-15	Melaseval	109	109	343.35	163.50	65.40	114.45
361	Gopalasamuthiram	1-15	Gopalasamuthiram	86	86	270.90	129.00	51.60	90.30
362	Panpoli	1-15	Panpoli	55	55	173.25	82.50	33.00	57.75
363	Mukkudal	1-15	Mukkudal	192	192	604.80	288.00	115.20	201.60
364	Surandai	'1-18	Surandai	61	61	192.15	91.50	36.60	64.05
365	Alangulam	1-15	Alangulam	106	106	333.90	159.00	63.60	111.30
366	Keelapavoor	'1-18	Keelapavoor	60	60	189.00	90.00	36.00	63.00
367	Rayagiri	1-15	Rayagiri	68	68	214.20	102.00	40.80	71.40
368	Thiruvengadam	1-15	Thiruvengadam	62	62	195.30	93.00	37.20	65.10
369	Sivagiri	1-18	Sivagiri	75	75	236.25	112.50	45.00	78.75
370	Vasudevanallur	1-18	Vasudevanallur	128	128	403.20	192.00	76.80	134.40
371	Vadakku Vallioor	1-18	Vadakku Vallioor	148	148	466.20	222.00	88.80	155.40
372	Moolakaraipatti	1-15	Moolakaraipatti	126	126	396.90	189.00	75.60	132.30
373	Eruvadi	1-15	Eruvadi	153	153	481.95	229.50	91.80	160.65
374	Panagudi	1-18	Panagudi	170	170	535.50	255.00	102.00	178.50
375	ambavarvadakara	1-15	Sambavarvadakarai	140	140	441.00	210.00	84.00	147.00
376	Karamadai	1-18	Karamadai Town Panchayat	648	648	2041.20	972.00	388.80	680.40
377	Karumathampatti	1-18	Karumathampatti Town Panchayat	522	522	1644.30	783.00	313.20	548.10

SI. No	Name of the City	Corp Dn./ Ward No	Name of the Scheme	No. of units scheme wise	No of units	Project cost	Gol Grant Share	GoTN Share	Beneficia ry Share
378	Mopperipalayam	1-15	Mopperipalayam Town Panchayat	372	372	1171.80	558.00	223.20	390.60
379	Gudalur	1-18	Gudalur Town Panchayat	124	124	390.60	186.00	74.40	130.20
380	Sirumugai	1-18	Sirumugai Town panchayat	322	322	1014.30	483.00	193.20	338.10
381	Annur	1-18	Annur Town Panchayat	285	285	897.75	427.50	171.00	299.25
382	Perur	1-15	Perur Town Panchayat	288	288	907.20	432.00	172.80	302.40
383	Kottur	1-21	Kottur Town Panchayat	188	188	592.20	282.00	112.80	197.40
384	Alandurai	1-15	Alandurai Town Panchayat	185	185	582.75	277.50	111.00	194.25
385	Dhaliyur	1-15	Dhaliyur Town Panchayat	195	195	614.25	292.50	117.00	204.75
386	Thondamuthur	1-15	Thondamuthur Town Pancha	144	144	453.60	216.00	86.40	151.20
387	Madukkarai	1-18	Madukkarai Town Panchaya	379	379	1193.85	568.50	227.40	397.95
388	Vettaikaranpudur	1-18	Vettaikaranpudur Town Panchayat	574	574	1808.10	861.00	344.40	602.70
389	Vellalore	1-15	Vellalore	331	331	1042.65	496.50	198.60	347.55
390	Othakalmandapam	1-15	Othakalmandapam	490	490	1543.50	735.00	294.00	514.50
391	Odayakulam	1-15	Odayakulam	434	434	1367.10	651.00	260.40	455.70
392	Periyanaickenpar	1-18	Periyanaickenpalayam	165	165	519.75	247.50	99.00	173.25
393	No.4 Veerapandi	1-15	No.4 Veerapandi	1019	1019	3209.85	1528.50	611.40	1069.95
394	Narasimannaicke npalavam	1-15	Narasimannaickenpalayam	60	60	189.00	90.00	36.00	63.00
395	Pooluvapatti	1-15	Pooluvapatti	464	464	1461.60	696.00	278.40	487.20
396	Idigarai	1-15	Idigarai	388	388	1222.20	582.00	232.80	407.40
397	Sarkarsamakulam	1-15	Sarkarsamakulam	196	196	617.40	294.00	117.60	205.80
398	Vedapatti	1-15	Vedapatti	225	225	708.75	337.50	135.00	236.25
399	Sankagiri	1-18	Sankagiri Town Panchayat	153	153	481.95	229.50	91.80	160.65
400	Karuppur	1-15	Karuppur Town Panchayat	190	190	598.50	285.00	114.00	199.50
401	Kolathur	1-15	Kolathur Town Panchayat	240	240	756.00	360.00	144.00	252.00
402	Nangavalli	1-15	Nangavalli Town Panchayat	305	305	960.75	457.50	183.00	320.25
403	Kadayampatty	1-15	Kadayampatty Town Pancha	150	150	472.50	225.00	90.00	157.50
404	Veerakkalpudur	1-15	Veerakkalpudur Town Panch	230	230	724.50	345.00	138.00	241.50

SI. No	Name of the City	Corp Dn./ Ward No	Name of the Scheme	No. of units scheme wise	No of units	Project cost	Gol Grant Share	GoTN Share	Beneficia ry Share
405	Tharamangalam	1-18	Tharamangalam Town Panchayat	272	272	856.80	408.00	163.20	285.60
406	Mecheri	1-15	Mecheri Town Panchayat	393	393	1237.95	589.50	235.80	412.65
407	Mallur	1-15	Mallur Town Panchayat	84	84	264.60	126.00	50.40	88.20
408	Vanavasai	1-15	Vanavasi Town Panchayat	327	327	1030.05	490.50	196.20	343.35
409	Panamarathupatti	1-15	Panamarathupatti Town Pan	24	24	75.60	36.00	14.40	25.20
410	Kannankurichi	1-15	Kannankurichi Town pancha	121	121	381.15	181.50	72.60	127.05
411	Yethapur	1-15	Yethapur Town Panchayat	125	125	393.75	187.50	75.00	131.25
412	PN Patty	1-18	PN Patty Town Panchayat	246	246	774.90	369.00	147.60	258.30
413	Thammampatty	1-18	Thammampatty Town panch	112	112	352.80	168.00	67.20	117.60
414	Keeripatty	1-15	Keeripatty Town Panchayat	30	30	94.50	45.00	18.00	31.50
415	Edanganasalai	1-18	Edanganasalai Town Pancha	375	375	1181.25	562.50	225.00	393.75
416	Arasiramani	1-15	Arasiramani Town Panchaya	310	310	976.50	465.00	186.00	325.50
417	Thevur	1-15	Thevur Town Panchayat	51	51	160.65	76.50	30.60	53.55
418	Veeraganur	1-15	Veeraganur Town Panchaya	267	267	841.05	400.50	160.20	280.35
419	ethanaickenpalaya	1-15	Pethanaickenpalayam Town Panchayat	90	90	283.50	135.00	54.00	94.50
420	Poolampatty	1-15	Poolampatty Town Panchay	301	301	948.15	451.50	180.60	316.05
421	Gangavalli	1-15	Gangavalli Town Panchayat	340	340	1071.00	510.00	204.00	357.00
422	Valappadi	1-15	Valappadi	206	206	648.90	309.00	123.60	216.30

SI. No	Name of the City	Corp Dn./ Ward No	Name of the Scheme	No. of units scheme wise	No of units	Project cost	Gol Grant Share	GoTN Share	Beneficia ry Share
423	Sentharappatty	1-15	Sentharappatty	274	274	863.10	411.00	164.40	287.70
424	Elampillai	1-15	Elampillai	147	147	463.05	220.50	88.20	154.35
425	Belur	1-15	Belur	80	80	252.00	120.00	48.00	84.00
426	Ayothiyapattanam	1-15	Ayothiyapattanam	33	33	103.95	49.50	19.80	34.65
		50170	50170	158675.60	75255.00	30102.00	53318.60		
			BLC Total A + B	109135	109135	335801.60	163702.50	65481.00	106618.10

## 5 b. Unit cost proposed under BLC projects

#### Rs. In lakhs

	SI. No	Name of Vertical	Unit cost	GOI share	GoTN share	Beneficiary Share
	1.	Vertical – IV ( BLC)	3.00	1.50	0.60	0.90
	2	Vertical – IV (BLC)	3.15	1.50	0.60	1.05
THE RESERVE AND ADDRESS OF THE PERSON NAMED IN COLUMN TWO	3.	Vertical – IV ( BLC)	4.00	1.50	0.60	1.90

#### 5 c. DPRs under Vertical III - AHP

SI. No	Name of the City	Corp Dn./ Ward No	Name of the Scheme	No. of units scheme wise	No of units	Project cost	Gol Grant Share	GoTN Share	Beneficia ry Share
II AH	P								0
427	Ariyalur	8	Kurumbanchavadi	288	288	2343.36	432.00	1676.24	235.12
428	Kancheepuram	27	Kilkathirpur	2112	2112	19008.00	3168.00	10563.34	5276.66
429	Tiruppur	18	Thirukumaran Nagar (1248), Bharathi Nagar(288) & Jaya Nagar (256)	1792	1792	14275.07	2688.00	8960.00	2627.07
			Total C	4192	4192	35626.43	6288.00	21199.58	8138.85

#### 6. Progress of RAY Projects

No. of projects approved : 15

No. of units : 4880

Project Cost : Rs.318.76 Cr

Completed units : 2297

Occupied Units : 1464

**Ready for occupation** 

waiting inauguration : 833

In Progress : 2583

**Expenditure incurred : Rs.257.78 Cr** 

## 6a. Occupancy status – RAY Project

SI. No	Name of the Project	Total No. of Units	Completed Units	Occupied Units	In Progress
1	Arivoli Nagar (Relocation), Tiruppur	266	266	0	
2	Karikalan Street, Trichy	305	305	305	
3	Thimmarayasamuthiram, Trichy	158	158	158	
4	Nagammalpuram, Tirunelveli	60	60	60	
5	Karuvelankundu Street, Tirunelveli	51	44	44	7
6	Keela Theru + 6 Slums and VOC Nagar (Relocation), Tirunelveli	874	332	332	542
7	Ceylon Colony (Insitu ) and Rajiv Gandhi Nagar (Relocation), Tuticorin	593	147	0	446
8	Nagamangalam (Relocation), Trichy	144	144	0	
9	Melapandamangalam, Trichy	189	183	183	6
10	Gandhi Nagar New and Old Colony, Salem	235	229	229	6
11	Kamaraj Nagar, Salem	122	38	38	84
12	Thideer Nagar, Vellore	135	115	115	20
13	Athipattu phase – I, (Relocation) Chennai	1056	-	-	1056
14	Athipattu Phase – II,(Relocation) Chennai	416	-	-	416
15	P.T.Colony, (insitu Redevelopment ), Madurai	276	276	-	
	Total	4880	2297	1464	2583

## **RAY Projects - PHOTOS**





Tiruppur – Arivoli Nagar










#### **Trichy – Karikalan Street**







### Trichy - Thimmarayasamuthiram









### Tirunelveli – Nagammalpuram









#### Tirunelveli – Karuvelankundu Street









Tirunelveli – Keelatheru + 6 slums & VOC Nagar







#### Trichy – Melapandamangalam





#### **GANDHI NAGAR NEW & OLD COLONY - SALEM**









#### **THIDEER NAGAR - VELLORE**





#### Interaction with beneficiaries by the PMU – GOI officials - HFA







#### Interaction by the GoI official with Beneficiaries









## Status of un occupancy under JNNURM

Name of Project /City	No.of Dus Completed but Unoccupie d	Unoccupanc	Likely Date of occupanc y	No.of Dus under progress	Reason for non- completion	No.of Du likely to be completed by 31.3.17	No.ofDu yet to be started
1	2	3	4	5	6	7	8
а	6604	Structurally Completed and Occupancy underway	Mar-17	12432	Escalation in cost for relocation units	12432	nil
IHSDP	0	NIL	NIL	821	Escalation in cost	821	nil

## Status of UCs submitted under JNNURM

Details	BS	SUP	IHS	DP	Total		
	Physical	Financial	Physical	Finalcial	Physical	Financial	
Total UCS	39	358.80	69	184.62	108	543.42	
On 10.6.2016	23	221.52	55	111.40	78	332.92	
On 16.6.2016	1	0.18	8	38.81	9	38.99	
On 29.6.2016	0	0.00	2	11.91	2	11.91	
On 15.7.2016	5	62.95	0	0.00	5	62.95	
On 25.7.2016	2	31.32	1	2.90	3	34.22	
On 19.9.2016			5	21.16	5	21.16	
Total UC submitted						502.15	
Balance UC to be submitted						41.27	



# THANK YOU