Pradhan Mantri Awas Yojana (PMAY-U)



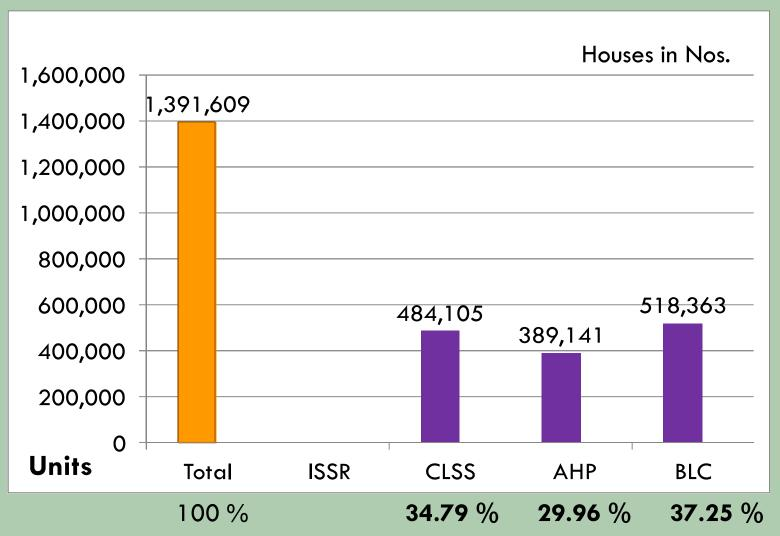
Proposal for New 158 projects under Vertical III and IV And Curtailment of 24345 units in 135 proposals under BLC

Presented to 47th CSMC meeting on 25.09.2019



Government of Tamil Nadu SLNA – Tamil Nadu Slum Clearance Board

Housing requirement assessed under the Four Verticals in 666 Cities/Towns

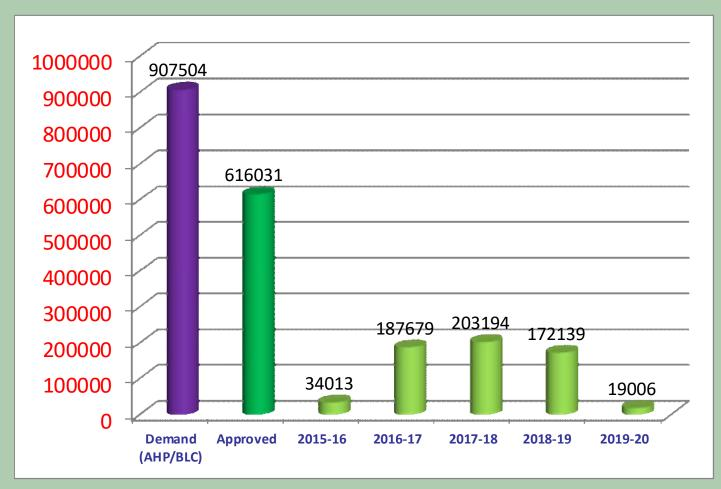


Source: ULB Survey, Common Service Centre (CSC) & Online/Citizen

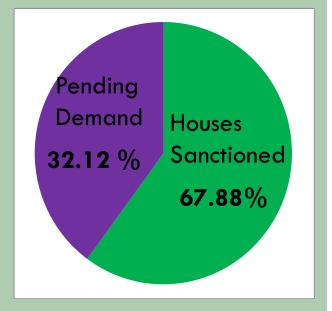
- HFAPoAs for 666 cities /Towns have been submitted to Gol.
- ❖ 528 HFAPoAs have been approved, balance approval awaited.

Houses Sanctioned under AHP & BLC (from 08.12.2015)

Houses in Nos.







Demand under AHP - 3,89,141

BLC - 5,18,363

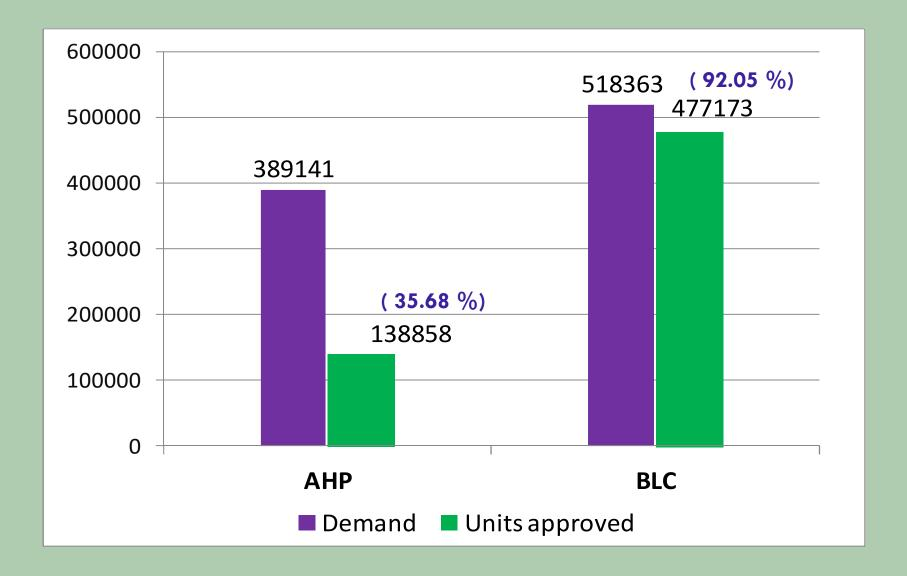
Total - 9,07,504

Details of the Projects Approved so far after Curtailment

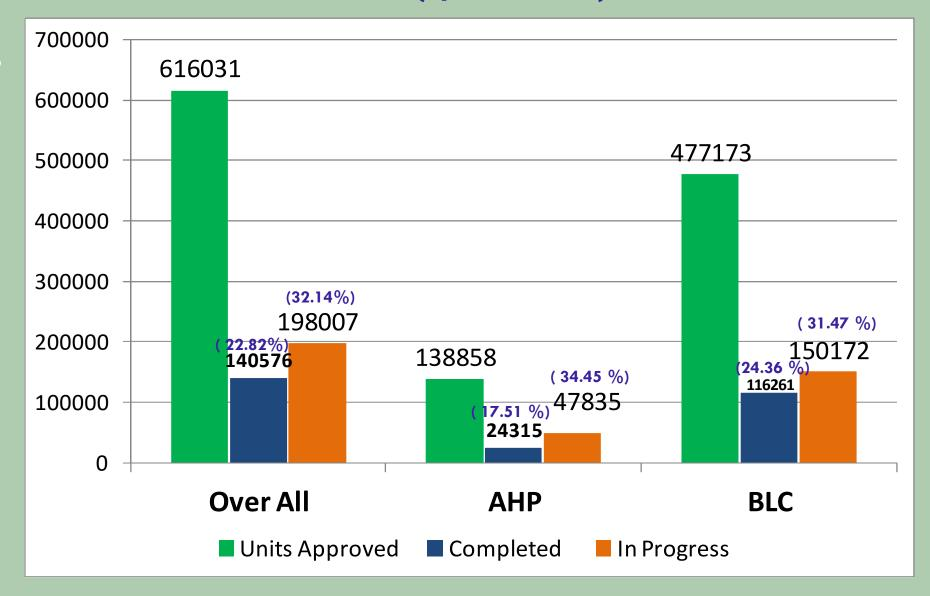
Rs.in Crore

Vertical	No of Projects	No. of tenements / houses	Project cost	GOI Grant	GoTN Grant	Institutional share/TDR	Beneficiaries share
AHP	291	138858	14280.77	2082.88	8201.04	430.08	3566.73
BLC	2518	477173	14496.85	7157.60	2863.04	0	4176.21
Total	2809	616031	28777.62	9240.48	11064.08	430.08	7742.94

Demand Survey Vs Approval (upto 46th CSMC)



Approval Vs Progress (upto 30.8.2019)



Physical Progress - AHP PROJECTS

7	No. Of Projects approved	No. Of Units Approved	Completed	In Progress	Tender / Work Order Stage	Estimate Stage	
	291	138858	24315	48495	72810	45429	

Road Map for Completion of 48,495units (In progress)

> By December'19 - 10,500 (21.95%)

> By March'20 - 6,500 (13.59%)

> By March'21 - 31,495 (64.46%)

Total - 48,495 (100.00%)

Physical Progress - BLC PROJECTS

	N. Of	N. Of	Work		In Progress					
8	No. Of Projects	No. Of Units	order issued	Grounded	Foundati on	Plinth	Lintel	Roof	Total	Completed
	2518	528526	392555	266433	58911	17491	28400	45370	150172	156411

Road Map for Completion of 1,50,172 units in progress

```
> By December'19 - 20,000 (13.32%)
```

> By March'20 - 20,000 (13.32%)

> By March'21 - 1,10,172 (73.36%)

TOTAL - 1,50,172 (100.00%)

Status of MIS Entries (upto 24.9.2019)

Indicators			Current Status (No.)					
Survey entry made in F by ULBs (Door to door	90.54 % (8,07,320 / 8,91,682) (Achieved / Target)							
Survey Entry (ULBs +	Vertical	ISSR	CLSS	AHP BLC		Total		
CSC+ Online) Approved in PMAY MIS	Entry	3,17,764	3,60,341	5,06,356	7,41,005	19,25,466		
(%)	Validated	20,415	3,61,476	3,68,468	5,74,264	13,24,623		
No of Projects approve	ed:	2548 (2548 (AHP -276, BLC -2272)					
No of Projects entered (7A/B/C/D)	2548 (AHP –276, BLC -2272)							
No of Dwelling Units a	pproved	AHP		BLC		Total		
		136,977		4,78,102		6,15,079		
Beneficiaries attached	48,604 (35.48 %)		4,31,506 (90.25 %)		4,80,110 (78.06 %)			
Houses Geo-tagged	1,29,273 (94.38%)		3,38,916 (70.89 %)		4,68,189 (76.12 %)			
Aadhaar seeded	48,604 (35.48 %)		4,20,922 (88.04 %)		4,69,526 (76.33 %)			

Details of UCs submitted

(Rs. In Crore)

SI. No	Vertical	No of Projects	No. of units	Project cost	Gol total Grant	Gol 1 st & 2 nd Installment share Released	UC submitted against 1 st & 2 nd installment Release		Eligible share to be Release by Gol against 1 st Installment
1	АНР	276	136977	14096.35	2054.65	453.44	385.45	21.05.2019 (3 rd to 22 nd), 16.05.2019 (27 th ,30 ^{th)} 7.05.2019(24 th)	176.92
2.	BLC	2272	478102	14476.34	7171.53	2445.68	1864.02	10.05.2019	696.32
Т	otal	2548	615079	28572.69	9226.18	2899.12	2249.47		873.24

RAY – Gol has so far released Rs.33.21Cr. against 45.37 Cr. and the balance amount of **Rs.11.16 Cr.** is yet to be released.

Note: In Total Gol have to be release a sum Rs. 884.40 Crore

PROGRESS OF VERTICAL — II (CLSS)

Indicators	Current Status (No.)				
Total Demand of CLSS	ULB : 2,01,164 CSC : 2,45,986 Online : 36955				
Total no of Loans Sanctioned	29466 (NHB – 28922, HUDCO - 544)				
Loan Amount	Rs. 5668.77 Cr (NHB – 5578.00 Cr , HUDCO – 90.77 Cr)				
Disbursed Amount	Rs. 4033.01 Cr (NHB – 3962.80 Cr , HUDCO – 70.21 Cr)				
Subsidy Amount	Rs.511.67 Cr (NHB –501.08 Cr , HUDCO – 10.59 Cr)				

11

BRIEF OF PROJECT PROPOSALS FOR 47TH CSMC WITH SLAC APPROVAL

(Rs. Lakhs)

SI. No	Component	No. of Projects	No of units	Project cost	Gol Share	GoTN Share	Beneficiary Share
1	Vertical IV - BLC	152	24718	74154.00	37077.00	14830.80	22246.20
2	Vertical III - AHP	6	1991	19745.62	2986.50	13937.00	2822.12
Total (BLC + AHP)		158	26709	93899.62	40063.50	28767.80	25068.32

Break up for unit Cost

Verticals	Verticals Unit Cost		State Share	Beneficiary Share /Cross Subsidy	Completion Time
AHP	8.78-10.52	1.5	7.00	0.28-2.02	1.5 years
BLC	3.00	1.5	0.60	0.90	1 year

Glimpse of Progress Photographs of AHP in Tamil Nadu

Ariyalur - Kurumbanchavadi

No. of Unit: 288, Project Cost: 2376.00 lakh





Madurai - Rajakkur Ph II

No. of Unit: 1088, Project Cost: 8975.00





VEERAPANDI TIRUPPUR

No. of Unit: 1280 Project Cost : 9611.42






Indira Gandhi Kuppam - Chennai AHP Projects

No. of Unit: 128 Project Cost: 1090.00 Lakh







Namakkal – LBS PH III & PH IV

AHP Project

No. of Unit: 1152 Project Cost: 9162.48 Lakh





Pillayarpatti-Thanjavur

AHP Projects

No. of Unit: 256 Project Cost: 1948.00 Lakh







KULAVAIMEDU- VELLORE AHP Project

No. of Unit: 192 Project Cost: 1590.23





Dhobikana – Chennai

AHP Projects









Erode - Bhavani Road Phase I

No. Of Unit: 448 Project Cost :3546.77 Lakh





Pudukottai - Narimedu

No. Of Unit: 1920 Project Cost: 15058.14 Lakh









JAYA NAGAR TIRUPPUR





Pre – Fab Technology - Photos

Chennai - NTO Kuppam

No. of Unit: 480 Project Cost: 5880.00 Lakh



Monolithic Concrete Technology Photos

Chennai - Moolakothalam - phase 1

No. of Unit 648

Project Cost: 8424.00 Lakh





Glimpse of Photographs of Completed Houses Under BLC in Tamil Nadu

Erode

Gobichettipalayam





Tiruppur





Udumalaipettai

³² Udhagamandalam





Coimbatore





Cuddalore





Kancheepuram

Vellore





Chennai





Vellore





38

Jayakondam



Pattukottai



Thanjavur Corporation





Trichy Corporation







THANK YOU