



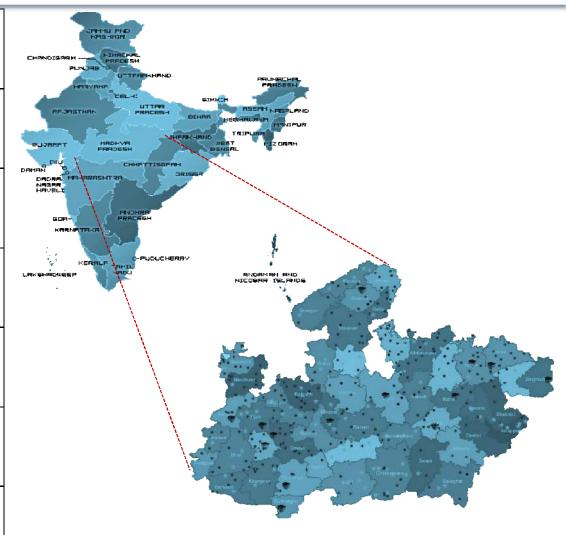
48th Meeting of the
Central Sanctioning cum
Monitoring
Committee(CSMC)
under
Pradhan Mantri Awas
Yojana - Housing For All

27th November, 2019



Madhya Pradesh: Urban Profile

Total Population	7.25 Crore			
Total Urban Population	2.01 Crore			
Percentage of Urban Population	27.58 %			
No. of Urban Local Bodies (ULBs)	378			
Municipal Corporations	16			
Municipal Councils	98			
Nagar Parishads	264			



Housing For All ó Funding Pattern

S. No.	Option	Central Government Initiative	State Government Share	Type of Beneficiary
1	"In-Situ" Slum Redevelopment (ISSR) with participation of private developers using land as a resource	Subsidy of amount of INR 1 lakh	Free of Cost Land	EWS
2	Affordable Housing through Credit Linked Subsidy Scheme (CLSS)	Interest Subsidy of upto 6.5/4/3 % on loan upto INR 6/9/12 lakhs for 20 years		EWS & LIG / MIG-1 / MIG-2
3	Affordable Housing in Partnership (AHP) with Public & Private sectors	Subsidy of amount of INR 1.5 lakh	Subsidy of amount of INR 1.50 lakh for Slum Dwellers	
4	Subsidy for Beneficiary- Led Individual House Construction (BLC)	Subsidy of amount of INR 1.5 lakh	Subsidy of amount of INR 1 lakh	EWS

Progress of PMAY(U)

Indicators	Current Status (No.)
■ Cities Approved	378
■ Demand Survey Completed	378
■ Total Demand	11.52 Lakh
Status of Survey Entry	1034052 survey data entered by ULBs
 Demand received through Common Service Centre and Online Application 	4,53,747
Cases accepted/rejected	1,88,295
■ Whether HFAPoA Submitted	Yes, For all 378 Towns
■ Whether AIP Submitted	Yes
■ SLTC/CLTC staffs approved vs. placed	SLTC:10 vs 10 / CLTC: 454 vs 521
■ Target of DUs in 2019-20	Sanctioning: 4.00 Lakh DUs Completion: 3.00 Lakh DUs
■ State Budgetary Provision for PMAY (U) in 2019-20	As per provision of GoI matching budgetary provisions is ensured in state budget

Interface with MIS

Indicators	Current Status (No.)
Projects approved:	1389
■Projects entered (7A/B/C/D)	1389
■DUs approved under BLC	553,656
Beneficiaries attached	474,422
■Beneficiary Attachment Made (%)	86%
■Geo-tagged Points	1294969 (No. of Unique Houses Geo-Tagged: 392,222)

Details of Approved Projects

	No. of Cities/ Projects	No. of Dwelling Units					
Vertical of the Scheme		EWS	LIG	MIG-I	MIG-II	Total	
Affordable Housing in Partnership (AHP)	47/76	1,41,954	48,708	18,150	88	2,08,900	
Beneficiary Led Construction (BLC)	374/1308	5,53,656	-	-	_	5,53,656	
In-Situ Slum Redevelopment (ISSR)	3/4	2,172	-	-	-	2,172	
Sub-Total Projects Approved by GoI:	1/X/I 1XX	6,97,782	48,708	18,150	88	7,64,728	
Credit Linked Subsidy Scheme (CLSS)	-	14,592	20,124	6,937	670	42,323	
Total:	378/1,333	7,12,374	68,832	25,087	758	8,07,051	

Physical Progress of Approved Projects as per MPR

	Approved DUs	Not Started					
Verticals			Foundation / Plinth	Lintel	Roof	Total	Completed
AHP* (Excluding 66,946 LIG/MIG DUs)	1,42,080	93,139	12,312	4,113	16,372	32,797	16,144
BLC (N)	5,54,191	2,29,881	62,733	23,876	27,165	1,13,774	2,10,536
ISSR**	2,172	2172	0	0	0	0	0
Sub-Total Projects Approved by GoI:	6,98,443	3,25,192	75,045	27,989	43,537	1,46,571	2,26,680
CLSS (Including LIG/MIG DUs)	47025	-	-	-	-	-	47,025
Total:	7,45,468	3,25,192	75,045	27,989	43,537	1,46,571	2,73,705

^{*} Out of Not-Started DUs under AHP vertical, Work Order is issued to Contractor for 23,553 DUs.

^{**} In Indore, Tender issued 3 times, but no Private Partner has participated. Indore, Bhopal & Jabalpur all towns have shown interest in Converting these projects to AHP Vertical. Though, proposals yet to be submitted by ULBs.



Implementation of Angikaar Campaign in Madhya Pradesh





















Photographs Affordable Housing in Partnership (AHP)






















Photographs Beneficiary Led Construction (BLC)



















Khandwa

Soyatkalan

Katangi

Badwani Sendhwa Khandwa Hatod















Mandla

Lanjhi

Niwas



घटक की हितग्राही, खंडवा, मध्य प्रदेश





श्रीमती माया बाई चौहान प्रधानमंत्री आवास योजना के BLC

> घटक की हितग्राही, खंडवा, मध्य प्रदेश





श्री रसीद बेग

प्रधानमंत्री आवास योजना के BLC घटक की हितग्राही, सेंधवा, मध्य प्रदेश



श्री निकेब रजा प्रधानमंत्री आवास योजना के BLC

> घटक की हितग्राही, सेंधवा, मध्य प्रदेश









































Agenda:

Approval of Detailed Project Reports (DPRs) under BLC Vertical

Rs. in Crore

SLAC # / Date	No of Towns / Projects	No. of EWS DUs	Project Cost	Central Share	State Share	ULB Share	EWS Beneficiary Share
34 rd SLAC held on 21 st Oct, 2019	35 / 35	15,245	586.7876	228.675	152.45	3.9716	201.6910

Project Proposal Brief

(Amount Rs. in Crore)

Verticals	ISSR	AHP	BLC (New)	BLC (E)	Remarks
■No. of Projects	-	-	35	-	-
■No. of DUs	-	-	15,245	-	-
Project Cost	-	-	586.7876	-	-
Central Share	-	-	228.675	-	-
State Share	-	-	152.45	-	-
■ULB/ Implementing agency Share	-	-	3.9716	-	-
Beneficiary Share	-	-	201.6910	-	-
PPP / LIG / MIG / HIG / Commercial	-	-	-	-	-

(Amount Rs. in Lakh)

Verticals	Per Unit Cost	Central Share	State Share	ULB/ Implementing agency Share	Share	Completion Time
BLC (N)	3.85	1.50	1.00	For Infrastructure	1.35	12/18 months from the date of work commencement

Division-Wise Details of DPR under Approval ó BLC

S. No.	Name of Division	No. of Projects	No. of EWS DUs	Project Cost	Central Share	State Share	ULB Share	EWS Beneficiary Share
1	Bhopal	13	6,333	244.0652	94.995	63.33	2.3710	83.3692
2	Gwalior	3	2,230	85.8215	33.450	22.30	-	30.0715
3	Indore	2	599	23.0525	8.985	5.99	-	8.0775
4	Jabalpur	9	2,300	88.5154	34.500	23.00	-	31.0154
5	Rewa	4	2,373	91.0692	35.595	23.73	1.6006	30.1436
6	Sagar	2	1,138	43.7959	17.070	11.38	-	15.3459
7	Ujjain	2	272	10.4679	4.080	2.72	-	3.6679
	Total:	35	15,245	586.7876	228.675	152.45	3.9716	201.6910

City-Wise Details of DPR under Approval ó BLC (Bhopal Division)

Amount Rs. In Crore

S. No.	District	City	Total No. of DUs	Project Cost	Central Share	State Share	EWS Beneficiary Share	EWS Beneficiary Share
1	Betul	Multai	51	1.9627	0.765	0.51	_	0.6877
2	Harda	Khirkiya	19	0.7312	0.285	0.19	_	0.2562
3	Harda	Timarni	105	4.0409	1.575	1.05	_	1.4159
4	Hoshangabad	Pipariya	700	27.2210	10.500	7.00	2.3710	7.3500
5	Hoshangabad	Sohagpur	121	4.6567	1.815	1.21	_	1.6317
6	Raisen	Obedullaganj	42	1.6164	0.630	0.42	_	0.5664
7	Rajgarh	Boda	86	3.3097	1.290	0.86	_	1.1597
8	Rajgarh	Chhapiheda	139	5.3494	2.085	1.39	-	1.8744
9	Rajgarh	Machalpur	249	9.5828	3.735	2.49	-	3.3578
10	Rajgarh	Sarangpur	1,664	64.0640	24.960	16.64	_	22.4640
11	Sehore	Ashta	2,216	85.3160	33.240	22.16	_	29.9160
12	Vidisha	Basoda	251	9.6597	3.765	2.51	_	3.3847
13	Vidisha	Lateri	690	26.5547	10.350	6.90	-	9.3047
		Total:	6,333	244.0652	94.995	63.33	2.3710	83.3692

City-Wise Details of DPR under Approval ó BLC (Gwalior Division)

Amount Rs. In Crore

S. No.	District	City	Total No. of DUs	Project Cost	Central Share	State Share	EWS Beneficiary Share	EWS Beneficiary Share
1	Guna	Raghogarh-Vijaypur	1,565	60.2290	23.475	15.65	-	21.1040
2	Gwalior	Dabra	300	11.5455	4.500	3.00	-	4.0455
3	Shivpuri	Badarwas	365	14.0470	5.475	3.65	-	4.9220
		Total:	2,230	85.8215	33.450	22.30	-	30.0715

City-Wise Details of DPR under Approval ó BLC (Indore Division)

S. No.	District	City	Total No. of DUs	Project Cost	Central Share	State Share	EWS Beneficiary Share	EWS Beneficiary Share
1	Dhar	Badnawar	69	2.6555	1.035	0.69	_	0.9305
2	Khandwa	Chhanera	530	20.3970	7.950	5.30	_	7.1470
	•	Total:	599	23.0525	8.985	5.99	-	8.0775

City-Wise Details of DPR under Approval ó BLC (Jabalpur Division)

S. No.	District	City	Total No. of DUs	Project Cost	Central Share	State Share	EWS Beneficiary Share	EWS Beneficiary Share
1	Balaghat	Malajkhand	381	14.6628	5.715	3.81	-	5.1378
2	Chhindwara	Amarwara	200	7.6970	3.000	2.00	-	2.6970
3	Chhindwara	Jamai	73	2.8094	1.095	0.73	-	0.9844
4	Chhindwara	Mohgaon-Chhindwara	125	4.8106	1.875	1.25	-	1.6856
5	Chhindwara	Neuton Chikhli Kalan	44	1.6933	0.660	0.44	-	0.5933
6	Chhindwara	Pandhurna	940	36.1759	14.100	9.40	-	12.6759
7	Chhindwara	Sausar	118	4.5412	1.770	1.18	-	1.5912
8	Jabalpur	Katangi-Jabalpur	60	2.3091	0.900	0.60	-	0.8091
9	Seoni	Seoni	359	13.8161	5.385	3.59	-	4.8411
		Total:	2,300	88.5154	34.500	23.00	-	31.0154

City-Wise Details of DPR under Approval ó BLC (Rewa Division)

Amount Rs. In Crore

S. No.	District	City	Total No. of DUs	Project Cost	Central Share	State Share	EWS Beneficiary Share	EWS Beneficiary Share
1	Satna	Jaitwara	219	8.4282	3.285	2.19	-	2.9532
2	Shahdol	Shahdol	1,332	51.6160	19.980	13.32	1.0000	17.3160
3	Sidhi	Majhauli-Sidhi	442	17.0104	6.630	4.42	-	5.9604
4	Umaria	Pali	380	14.0146	5.700	3.80	0.6006	3.9140
		Total:	2,373	91.0692	35.595	23.73	1.6006	30.1436

City-Wise Details of DPR under Approval ó BLC (Sagar Division)

S. No.	District	City	Total No. of DUs	Project Cost	Central Share	State Share	EWS Beneficiary Share	EWS Beneficiary Share
1	Damoh	Damoh	1,014	39.0238	15.210	10.14	-	13.6738
2	Sagar	Shahpur-Sagar	124	4.7721	1.860	1.24	_	1.6721
		Total:	1,138	43.7959	17.070	11.38	_	15.3459

City-Wise Details of DPR under Approval ó BLC (Ujjain Division)

S. No.	District	City	Total No. of DUs	Project Cost	Central Share	State Share	EWS Beneficiary Share	EWS Beneficiary Share
1	Ratlam	Jaora-Ratlam	164	6.3115	2.460	1.64	_	2.2115
2	Shajapur	Badod-Agar	108	4.1564	1.620	1.08	_	1.4564
		Total:	272	10.4679	4.080	2.72	-	3.6679

Thank You...